

SPRODUCT GUIDE WESTERN CANADA





You'd think we'd know by now how the story goes for Agriculture in Western Canada, but it seems to be writing its own course year after year. A late start for some, an early start for others and yet moisture continues to be the basis of every story.

Growers continue to strive to grow healthy, profitable crops. Regardless of everything that's out of their control – weather, markets and more – there's much in the area of production that they can control. Growers can give their crops a weed-free start, and protect their crops against losses due to insects and weeds.

FMC continues to bring options to make those goals achievable. With burn-off, extended weed control, in-crop, insecticides and now with a growing fall portfolio, FMC can partner with retailers and growers to bring the best agronomic tools to their operation. With our advanced chemistries and robust pipeline of products, we are in it for the long run to be your partners in helping to increase yields and profitability.

In the following pages, you will see products that can help you reach your goals on your farm. We will be here today and tomorrow to help keep Canadian agriculture a global leader.

Thank you for choosing to farm. We're proud to be a part of your team.





HERBICIDE

Aim® EC	. 7
Ally®	10
Authority® 480	12
Authority Strike [™]	15
Authority® Supreme	18
Barricade® II	20
Command® 360 ME	22
Command® Charge	24
Express® brands	26
Express® FX	27
Express® PRO	28
Express® SG	30
Focus®	33
Intruvix™ II	36
Muster®	39
Pinnacle® SG	40
PrecisionPac®	41
Predicade®	43
Refine® M	45
Refine® SG	47
Travallas [®]	49
UpBeet®	51

INSECTICIDE

Coragen® Max	. 58
Cygon® 480-AG	. 64
Pounce® 384EC	. 67
OTHER	
The Benefits of Solumax®	.75
Herbicide Mixing Instructions	.76
Sprayer Cleanout Procedure	.77
Assessing the Performance	
of FMC Herbicides	.78
Product Storage	.79
FMC Tank-Mix Policy	70

Carbine®......55







Herbicide

	Aim® EC	7
A CONTRACTOR OF THE CONTRACTOR	Ally®	. 10
	Authority® 480	12
LANCK AMILLIA HIMANA	Authority Strike™	15
	Authority® Supreme	18
	Barricade® II	. 20
	Command® 360 ME	. 22
	Command® Charge	. 24
	Express® brands	. 26
	Express® FX	. 27
	Express® PRO	. 28
	Express® SG	. 30
	Focus®	. 33
	Intruvix™ II	. 36
	Muster®	. 39
	Pinnacle® SG	. 40
	PrecisionPac®	. 41
	Predicade®	. 43
	Refine® M	. 45
	Refine® SG	. 47
	Travallas [®]	
	UpBeet®	.51







Herbicide

Aim® EC	/
Ally®	10
Authority® 480	12
Authority <mark>Str</mark> ike [™]	15
Authority [®] Supreme	18
Barricad <mark>e®</mark> II	20
Comma <mark>nd®</mark> 360 ME	
Comma <mark>nd® Charge</mark>	
Expres <mark>s®</mark> brands	26
Express® FX	27
Express® PRO	
Express® SG	
Focus®	
Intruvix™ II	
Muster®	39
Pinnacle [®] SG	
PrecisionPac®	41
Predicade®	
Refine® M	
Refine® SG	
Travallas [®]	49
UpBeet®	51





A flexible tank-mix partner for enhanced burnoff

- Effective, quick burnoff of hard-to-control weeds, including glyphosate-resistant biotypes
- · Provides protection for a broad range of crops with flexible tank-mix options



Pre-seed/ pre-emerge burnoff:	Barley, buckwheat, canola, chickpea, corn (field, sweet and popcorn), dry bean, faba bean, field pea, flax, lentil, millet (pearl and proso), mustard, oats, potato*, rye, safflower, soybean, sunflower, triticale, wheat (spring, durum, winter)
Harvest aid:	Barley, dry beans, oats, field peas, potatoes, soybeans, wheat, millet, sorghum, triticale
Post-harvest:	Barley, buckwheat, canola, chickpea, corn (field, sweet and popcorn), dry bean, faba bean, field pea, flax, lentil, millet (pearl and proso), mustard, oats, potato, rye, safflower, soybean, sunflower, triticale, wheat (spring, durum, winter) Recropping: Barley, buckwheat, canola, chickpea, corn (field, sweet and popcorn), dry bean, faba bean, field pea, flax, lentil, millet (pearl and proso), mustard, oats, potato*, rye, safflower, soybean, sunflower, triticale, wheat (spring, durum, winter). All other crops can be planted after 12 months.

^{*}pre-seed only

- Chemical Group: Group 14
- Active Ingredient(s): Carfentrazone-ethyl
- Registered and Supported Tank-mixes: Recommended to be tank-mixed with all glyphosate products. 2,4-D ester, Express® SG herbicide, Express® PRO herbicide, Express® FX herbicide, MCPA, Authority® 480 herbicide, Authority® Supreme herbicide, Command® 360 ME herbicide, PrecisionPac® NC-0050, Nufarm Koril® 235, IPCO Brotex® 240, 480 and 4AT, Bromotril® 240 EC and Bromotril® II 240 EC, PrecisionPac® DB-878, PrecisionPac® NC-00439, PrecisionPac® SZ-75 Reglone®, Pardner®, Reglone® Ion. Please refer to FMC Tank-Mix Policy on Page 79.
- Timing: Pre-seed, pre-emerge (up to 3 days after seeding), harvest-aid and post-harvest application. Do not apply more than two applications in total per year, including post-harvest application.
- ② Application Information:

Pre-seed, pre-emerge (up to 3 days after seeding) weed control	Rate	1.2 L Jug (ac/jug)	4.8 L Jug (ac/jug)
For newly emerged weeds or when using with a tank-mix partner: Black nightshade (up to 5 cm tall) Eastern black nightshade (up to 5 cm tall) Lamb's-quarters (up to 7.5 cm tall) Morning glory (up to 3 leaf) Redroot pigweed Tall waterhemp (up to 5 cm tall) Velvetleaf	15 mL/ac	80	320
For wider weed spectrum, moderate pressure and larger weeds: All the above weeds, plus Flixweed Hairy nightshade Lamb's-quarters Morning glory Pennsylvania smartweed (seedling) Pigweed (prostrate, smooth, tumble) Purslane Round-leaved mallow Stinkweed Tansy mustard Waterhemp (tall, common)	24 mL/ac	50	200



Pre-seed, pre-emerge (up to 3 days after seeding) weed control	Rate	1.2 L Jug (ac/jug)	4.8 L Jug (ac/jug)
For glyphosate-resistant weeds, large overwintering cleavers and heavy/larger weeds All the above weeds, plus Black nightshade Carpetweed Cleavers Cocklebur Eastern black nightshade Jimsonweed Kochia Russian thistle (up to 5 cm tall) Shepherd's-purse Volunteer canola*	30 mL/ac	40	160
Tough to control weeds All the above weeds, plus Burclover Corn spurry Prickly lettuce Venice mallow (up to 5 cm tall)	47 mL/ac	26	102

^{*} All herbicide-tolerant canola

Harvest Aid	Rate	PHI** (Days Before Harvest)
Wheat, barley and oats: Apply when grain moisture is less than 30% (hard dough stage; thumbnail impression remains on seed). Field peas: Apply when grain moisture is less than 30%. Apply to dry field pea when majority (75% to 80%) of the pods are brown, the bottom pods are ripe and the pea seeds have detached from the pods. Chickpeas: Apply when grain moisture is less than 30%. Apply to chickpeas when 80% to 90% of leaves have fallen and pods are mature (yellow to brown in color) and 80% to 90% leaf drop (original leaves) has occurred. Faba beans: Apply when grain moisture is less than 30%. At this stage, the majority of the faba bean plants will be ripe and dry. Pods will be fully filled and the bottom pods will be tan or black in color. Dry beans: Apply when grain moisture is less than 30%. Apply to dry beans when 80% to 90% of bean leaves have fallen and pods are mature (yellow to brown in color). Soybeans: Apply when grain moisture is less than 30%. Apply to soybeans: Apply when grain moisture is less than 30%. Apply to soybeans: Apply when grain moisture is less than 30%. Apply to soybeans when crop has lost 80% to 90% of leaves and 80% of pods are brown.	Apply at 47 mL per acre 1.2 L jug = 25 ac/jug 4.8 L jug = 102 ac/jug	3 days
Potatoes: When Aim® EC herbicide is tank-mixed with diquat (Reglone® Desiccant) for potato desiccation, the following benefits were realized: 1. STOLON DETACHMENT increased from the tuber 2. SKIN SET increased Skin Set 3. WEED CONTROL control of tough broadleaf weeds like kochia, lamb's-quarters, nightshades and more	1st Desiccation application Aim® EC herbicide @ 94 - 142 mL/acre alone or with Reglone® @ 506 - 931 mL/acre 2nd Desiccation application (7-14 days after 1st application) Aim® EC herbicide @ 94 – 142 mL/acre + alone or with Reglone® @ 506 mL/acre	7 days
Post Harvest		
Cereals, cucurbits, vegetables, fruiting vegetables, legume vegetables, mint, potatoes, rapeseeds (including canola) and sunflowers can be planted the following spring after post-harvest application. All other crops can be planted after 12 months.	15-47 mL/ac	N/A

^{**} When using Aim® EC herbicide alone, without glyphosate, the PHI listed in the table applies.



Surfactant: None required when tank-mixing with glyphosate. When using Aim® EC herbicide alone for pre-plant/pre-emergence, fallow and post-harvest application, use a non-ionic surfactant at 0.25% v/v or use Destination™ MSO (1% v/v), Journey™, Destinaire™ High Surfactant Oil Concentrates (0.5% v/v) or Merge® at 1% v/v. Higher rates are recommended when applying Aim® EC herbicide alone at burn-off timing. For harvest aid uses, a surfactant is recommended with or without glyphosate. Please refer to label for surfactant information for harvest-aid uses.

Water Volume: 10 US gal/ac (100 L/ha).

Rainfastness: Aim® EC herbicide is rapidly absorbed through the foliage of plants. Rainfall soon after application may reduce efficacy.

Mixing Instructions: Fill spray tank one-half to two-thirds full of water. With agitator operating, add the recommended amount of ingredients using the WAMLEGS order. Please refer to the FMC Herbicide Mixing Instructions on Page 76.



Untreated 13 DAA



Aim® EC herbicide (15 ml/ac) + glyphosate 13 DAA

Source: Lethbridge, AB (2020)



Broadleaf control all season long

- Systemic activity with soil residual that lasts up to eight (8) weeks
- · Controls late weed flushes
- Crops: Spring wheat, durum wheat, barley, established creeping red fescue, established orchard grass, established crested and intermediate wheat grass (seed or forage) and established timothy (seed or forage).
- Chemical Group: Group 2
- Active Ingredient(s): Metsulfuron-methyl

Tank-Mix Policy on Page 79.

- Registered and Supported Tank-mixes:

 2,4-D (Amine / Ester): Barley, wheat, Assure® II: Creeping red fescue, Avenge 200-C,
 Everest® 3.0AG / Sierra® 3.0AG + 2,4-D (Amine/Ester): Spring and durum wheat,
 Clodinafop: Spring wheat, durum wheat, Cirray™, Horizon 240EC, MCPA (Amine / Ester):
 Barley, wheat, Puma® Advance: Spring wheat, durum wheat, barley. Please refer to FMC
- Timing: 2-leaf to flag-leaf stage; Creeping red fescue, orchard grass, crested and intermediate wheat grass and timothy must have been established for one year.
- **Crop Rotation:** For black and grey wooded soils of pH 7.9 or lower, please refer to the re-cropping recommendations on the next page.
- ② Application Information:

Packaging: 244 g

Rates: 3 g/ac (80 ac/bottle) used alone in barley, wheat and creeping red fescue

Surfactant: Add a registered non-ionic surfactant (NIS) at 2 L per 1000 L of spray solution

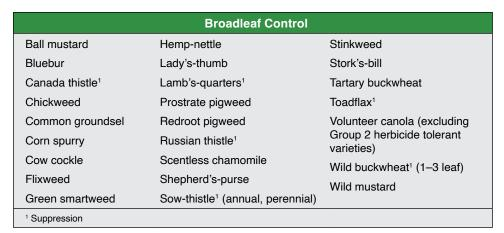
(0.2% v/v).

Water Volume: 10 US gal/ac (100 L/ha)

Mixing Instructions: Please refer to the FMC Herbicide Mixing Instructions on Page 76.







Crop Rotation: Black and Grey Wooded Soils									
	Interval prior to planting (months after application)								
Soil pH								Yellow mustard	
6.9 or lower	10	48	10	10	10	34	10	10	48
7.0 to 7.9	10	48	22	10	34	48	10	10	48

DO NOT USE ON SOILS WITH pH GREATER THAN 7.9.

On black and grey wooded soils of pH 7.5 or lower, fescue may be planted in 10 months. Alfalfa, red clover, peas and flax may be planted 22 months following application of Ally® herbicide.

Notes:			

Refer to the Ally® herbicide label for complete use instructions.



Extended control of tough broadleaf weeds Now registered for fall application

- · Now registered in spring and durum wheat
- Pre-plant and pre-emergent extended control of tough broadleaf weeds in a wide range of crops
- · Group 14 for resistance management
- · Concentrated formulation for ease of use and mixing
- Crops: Chickpeas, field peas, flax, sunflower, soybeans, spring and durum wheat (low rate only), tame mustard (low rate only), asparagus, faba bean, mint, strawberry, horseradish, brassica, head and stem (transplants only), tomato (transplants only), tree nuts, grapes, berries, and apples
- Chemical Group: Group 14
- Active Ingredient(s): Sulfentrazone
- Registered and Supported Tank-Mix Options:

2,4-D LV700, Aim® EC herbicide + glyphosatem Aim® EC herbicide + MCPA amine + glyphosate (flax only), CF herbicide (on registered crops), Express® SG herbicide / PrecisionPac® NC-0050 herbicide, Glyphosate, Intruvix™ herbicide, Intruvix™ II herbicide + glyphosate, IPCO Convex, Nu-Image® herbicide (field peas only)

(Consult the tank-mix partner label for specific application use directions and restrictions. Always follow the most restrictive label). Please refer to FMC Tank-Mix Policy on Page 79.

() Timing:

Authority® 480 herbicide alone, or in recommended tank-mixes, may be applied to the soil surface as a broadcast spray prior to or after planting of the crop (no later than 3 days after seeding), but prior to weed or crop emergence.

Authority® 480 herbicide requires 1/2" of moisture, at once, for activation, whether the total amount of moisture is received by rainfall or irrigation.

Fall Application: Authority® 480 herbicide can now be applied in the fall to control all labelled weeds. It can be tank-mixed with Express® SG herbicide and Aim® EC herbicide, with or without glyphosate. 4-8 weeks of extended control, once activated in spring post snowfall or spring rains. Apply as soil temperatures cool below 10° C. Apply only ONCE per 12 month period.

Weed Control List:

Use rate (ac/jug)	Weeds controlled			
43 acres / jug 89 mL/ac (0.219 L/ha)	Kochia (Group 2, 4, 9 resistant bio-types) Russian thistle ¹			
32 acres / jug 118 mL/ac (0.292 L/ha)	Cleavers¹ Common groundsel Common purslane Common waterhemp Eastern black nightshade	Kochia (Group 2, 4, 9 resistant bio-types) Lamb's-quarters Large crabgrass Powell pigweed	Redroot pigweed Russian thistle ¹ Smooth crabgrass Wild buckwheat Yellow woodsorrel	

¹ Suppression



Spring Application Crop Rotation:

Replant Interval (Months)	Rotational Crop
0	Broccoli, cabbage, cauliflower, chickpea, faba bean, field pea, flax, horseradish, soybeans, sunflowers, tomato (transplants)
0 (low rate only)	Spring and durum wheat, tame mustard
4	Winter wheat
12	Alfalfa, barley, canary grass, canola, corn (field), oats, potatoes, spring and durum wheat (high rate)
24	Corn (sweet and pop), lentils, sorghum

If there is a lack of adequate or normal soil moisture due to drought conditions following an application of Authority® 480 herbicide, the minimum rotational crop interval listed in the table must be extended for one additional year and a representative bioassay of the field must be conducted with the potential rotational crop and adequate soil moisture to determine the crop sensitivity to Authority® 480 herbicide.

? Application Information:

Apply pre-plant or post-seed (up to 3 days after seeding).

Early application (pre-plant) increases activation potential via spring showers. Post-seed application should be considered in higher disturbance situations.

For fall application, apply as soil temperatures cool below 10°C.

Clean out tank after using Authority® 480 herbicide. When spraying Authority® 480 herbicide for multiple days, at the end of each day, rinse tank with water and leave 1/3 full of water overnight.

Restrictions:

Do not apply Authority® 480 herbicide to fields treated with products containing sulfentrazone in the previous year.

Do not apply Authority® 480 herbicide (or any other product containing sulfentrazone) to spring wheat if an application of Focus® herbicide (or any other product containing pyroxasulfone) was applied in the previous fall.

Do not apply to soils classified as coarse-textured soils.

Do not apply in any type of soil with organic matter lower than 1.5% or greater than 6%.

Do not use on soils with a pH of 7.8 or greater.

Rates and Packaging: 4 x 3.79 L jugs per case. Each 3.79 L jug treats 32 or 43 acres.

Water Volume: 10 US gal/ac (100 L/ha) provides best uniform soil coverage with medium to coarse droplet sizes.

Mixing Instructions: Fill spray tank one-half to two-thirds full of water. With agitator operating, add the recommended amount of ingredients using the **WAMLEGS** order. Please refer to the FMC Herbicide Mixing Instructions on Page 76.




Hanley, Saskatchewan. June 11, 2020 Date of application November 5, 2019







Source: Kincaid, SK (May 15, 2019). Application: April 26, 2019



* Suppression high rate



Source: Avonlea, SK (May 15, 2019). Application: May 6, 2023



Refer to the Authority® 480 herbicide label for complete use instructions.



The complete solution for one-pass, pre-seed weed control

- Authority Strike[™] herbicide provides consistent, high-performance one-pass weed control for pulse and cereal crops.
- Fast burnoff AND extended control of kochia and other key broadleaf weeds.
- Two Group 14 modes of action: carfentrazone (foliar burnoff) and sulfentrazone (extended soil-applied).
- Crops: wheat (spring and durum), flax, chickpea, mustard, field pea, fababean, soybean and sunflower.
- Chemical Group: Group 14
- Active Ingredient(s): Sulfentrazone + carfentrazone-ethyl
- Registered and Supported Tank-Mix Options: 2,4-D LV700, Aim® EC herbicide + glyphosate, Aim® EC herbicide + MCPA amine + glyphosate (flax only), CF herbicide (on registered crops), Express® SG herbicide / PrecisionPac® NC-0050 herbicide, Glyphosate, Intruvix™ herbicide, Intruvix™ II herbicide + glyphosate, IPCO Convex, Nu-Image® herbicide, Authority Strike™ herbicide will provide burnoff control of certain weeds that are emerged at the time of treatment and will provide extended control of certain weeds that have not yet emerged. (field peas only)
 - (Consult the tank-mix partner label for specific application use directions and restrictions. Always follow the most restrictive label). Please refer to FMC Tank-Mix Policy on Page 79.
- Timing: Authority Strike™ herbicide alone, or in recommended tank-mixes, may be applied as a broadcast spray prior to or after planting of the crop (no later than 3 days after seeding), but prior to crop emergence. Authority Strike™ herbicide requires 1/2" of moisture, at once, for activation of the extended control component, whether the total amount of moisture is supplied by rainfall or irrigation.

Group 14 Burnoff Control and Group 14 Extended Weed Control			
Burnoff & Extended			
40 acres / jug (113 mL/ac) Crops	28 acres / jug	g (161 mL/ac) Crops
Spring wheat and durum (low rate only) Tame mustard (low rate only) Chickpea Faba bean	Field pea Flax Soybean Sunflower	Chickpea Faba bean Field Pea	Flax Soybean Sunflower

Spring Application Crop Rotation:

Replant Interval (Months)	Rotational Crop
0	Chickpea, faba bean, field pea, flax, soybean, sunflower
0 (Low Rate Only)	Mustard, wheat (spring & durum)
4	Winter wheat
12	Alfalfa, barley, canola, field corn, mustard (high rate), wheat (spring & durum – high rate)
24	Sweet & popcorn, lentils, sorghum



Weed control list:

Rate: 40 ac/jug.	Rate: 2	8 ac/jug	
	Extended Broadleaf Weeds		
Kochia (including Group 2 & 9 resistant biotypes)	Eastern black nightshade Cleavers* Groundsel (common) Kochia (including Group 2 & 9 resistant biotypes) Lamb's-quarters Large crabgrass	Powell pigweed Purslane (common) Redroot pigweed Smooth crabgrass Waterhemp (common) Wild buckwheat Yellow woodsorrel	
	Burnoff Broadleaf Weeds		
Lamb's-quarters Morning glory Nightshade (Eastern black, black, hairy) Redroot pigweed Tall waterhemp Velvetleaf	Carpetweed Cleavers Cocklebur Flixweed Jimsonweed Kochia (including Group 2 & 9 resistant biotypes) Lamb's-quarters Morning glory Nightshade (Eastern black, black, hairy) Pennsylvania smartweed (seedling)	Pigweed (prostrate, smooth, tumble) Purslane (common) Redroot pigweed Russian thistle* Shepherd's purse Stinkweed Tansy mustard Velvetleaf Volunteer canola (including glyphosate tolerant) Waterhemp (common) Waterhemp (tall)	

^{*}Suppression.

② Application Information:

Apply pre-plant or post-seed (up to 3 days after seeding).

Early application (pre-plant) increases activation potential of the extended control component via spring showers. Post-seed application should be considered in higher disturbance situations.

Clean out tank after using Authority Strike[™] herbicide. When spraying Authority Strike[™] herbicide for multiple days, at the end of each day, rinse tank with water and leave 1/3 full of water overnight.

Do not apply Authority Strike[™] herbicide to fields treated with products containing sulfentrazone in the previous year.

Do not apply Authority Strike[™] herbicide (or any other product containing sulfentrazone) to spring wheat if an application of Focus[®] herbicide (or any other product containing pyroxasulfone) was applied in the previous fall.

Do not apply to soils classified as coarse-textured soils.

Do not apply in any type of soil with organic matter lower than 1.5% or greater than 6%.

Do not use on soils with a pH of 7.8 or greater.

Surfactant: When using Authority Strike[™] herbicide alone, an adjuvant is required. Use a non-ionic surfactant at 0.25% v/v (0.25 L per 100 L of spray solution) or Merge at 1% v/v (1 L per 100 L of spray solution). An adjuvant is not required when Authority Strike[™] herbicide is applied with glyphosate.


Rates and Packaging: 4 x 4.52 L jugs per case. Each 4.52 L jug treats 28-40 acres.



Restrictions: If there is a lack of adequate or normal soil moisture due to drought conditions following an application of Authority Strike[™] herbicide, the minimum rotational crop interval listed in the table must be extended for one additional year and a representative bioassay of the field must be conducted with the potential rotational crop and adequate soil moisture to determine the crop sensitivity to Authority Strike[™] herbicide.

Water Volume: 10 US gal/ac (100 L/ha) provides best uniform soil coverage with medium to coarse droplet sizes.

Mixing Instructions: Fill spray tank one-half to two-thirds full of water. With agitator operating, add the recommended amount of ingredients using the WAMLEGS order. Please refer to the FMC Herbicide Mixing Instructions on Page 76.



Hanley, Saskatchewan, June 23, 2021 Application date - Spring 2021 Application



Hanley, SK Spring 2021



Get 2-in-1 pre-emergent protection against grassy and broadleaf weeds Now registered for fall application

- All-in-one, broad-spectrum, extended control against tough-to-kill grass and broadleaf weeds in soybeans, chickpeas, sunflowers and field peas
- Multiple modes of action for resistance management
- Crops: Field peas, chickpeas, soybeans and sunflowers
- Chemical Groups: Groups 14 & 15
- Active Ingredient(s): Sulfentrazone, pyroxasulfone
- Registered and Supported Tank-mix Options:
 Glyphosate, Aim® EC herbicide + glyphosate, CF herbicide (on registered crops), Express® SG herbicide / NC-0050 herbicide + glyphosate (soybeans and field peas only)
 (Consult the tank-mix partner label for specific application use directions and restrictions.
 Always follow the most restrictive label). Please refer to FMC Tank-Mix Policy on Page 79.
- Use Timing: Authority® Supreme herbicide can be applied pre-plant or pre-emergence up to three (3) days after planting. Crop seeds must be planted a minimum of 2.5 cm deep. **DO NOT** apply Authority® Supreme herbicide if crop has emerged. A minimum of 1/2" of rainfall and/or overhead sprinkler irrigation, at once, is necessary to move Authority® Supreme herbicide into the upper soil surface where weed seeds germinate.

Fall Application: Authority® Supreme herbicide can now be applied in the fall to control all labelled weeds. It can be tank-mixed with Express® SG herbicide and Aim® EC herbicide, with or without glyphosate. 4-8 weeks of extended control, once activated in spring post snowfall or spring rains. Apply as soil temperatures cool below 10°C. Apply only ONCE per 12 month period.

Application Timing	Rate (mL/ac) of Authority® Supreme herbicide
Extended Treatment (pre-plant or pre-emergence)	202 mL/ac (40 ac/jug) (medium texture, O.M. 1.5% – 3%) 243 mL/ac (33 ac/jug) (medium-fine/fine texture, O.M. 3% - 6%)
Fall Application - Apply as soil temperatures cool below 10°C.	Associated rates

Do not apply to soils classified as coarse-textured soils.

Do not use on peat or muck soils.

Do not apply on any type of soils with an organic matter content less than 1.5% or greater than 6%.

Do not use on soils with a pH of 7.8 or greater.

© Crop Rotation:

Replant Interval (Months)	Rotational Crop
0	Chickpeas, field peas, soybeans, sunflowers
4	Winter wheat
12	Field corn, spring and durum wheat, barley, canola, mustard, oats
24	Lentils
36	Sugar beets

If there is a lack of adequate or normal soil moisture due to drought conditions following an application of Authority® Supreme herbicide, the minimum rotational crop interval listed in the table must be extended for one additional year and a representative bioassay of the field must be conducted with the potential rotational crop and adequate soil moisture to determine the crop sensitivity to Authority® Supreme herbicide.



② Application Information:

Early application (pre-plant) increases activation potential by spring showers. Post-seed application should be considered in higher disturbance situations.

For fall application, apply as soil temperatures cool below 10°C.

Apply at 10 US gal/ac (100 L/ha) for maximum soil coverage, using medium to coarse droplets.

For extended control, apply at 33 or 40 acres per jug based on timing and soil characteristics.

Apply with or without glyphosate. Apply with glyphosate if weeds are emerged and actively growing.

Authority® Supreme herbicide controls weeds germinating within the soil barrier.

Restrictions:

Do not apply Authority® Supreme herbicide to fields treated with products containing sulfentrazone in the previous year.

Do not apply Authority® Supreme herbicide (or any other product containing pyroxasulfone) if an application of Focus® herbicide (or any other product containing pyroxasulfone) was applied in the previous fall.

Rates and Packaging: 2 x 8 L jugs per case. Each 8 L jug treats 33 or 40 acres per jug when applied for extended control.

Surfactant: Not required.

Water Volume: 10 US gal/ac provides best uniform soil coverage with medium to coarse droplet sizes.

Mixing Instructions: Fill spray tank one-half to two-thirds full of water. With agitator operating, add the recommended amount of ingredients using the **WAMLEGS** order. Please refer to the FMC Herbicide Mixing Instructions on Page 76.

Grass Weed Control			
Barnyard grass Brome (downy, Japanese)	Crabgrass (large, smooth) Foxtail (green, yellow, giant)	Witchgrass Wild oats ¹	
	Broadleaf Weed Control		
Cleavers Common groundsel Common purslane Common ragweed¹ Common waterhemp	Cowcockle Eastern black nightshade Kochia Lamb's-quarters Palmer amaranth Pigweed (green, redroot, Powell)	Russian thistle ¹ Stinkweed Wild buckwheat Wild mustard ¹ Yellow woodsorrel	
¹ Suppression			

Authority® Supreme herbicide - Consistent High Performing Control







Source: Hanley, SK. November 2, 2020. 246 DAA.

Refer to the Authority® Supreme herbicide label for complete use instructions.





Tough on weeds, gentle on crops

- · Consistent performance on the toughest broadleaf weeds, yet gentle on crops
- Leverages the strengths of three (3) active ingredients to provide consistent control of a broad range of broadleaf weeds
- Excellent control of narrow-leaved hawk's-beard, cleavers and kochia
- · Contains actives from two groups (Groups 2 & 4) to help with resistance management
- Crops: Spring wheat, durum wheat, winter wheat, spring barley, oats (when mixed with MCPA Ester)
- Chemical Groups: Groups 2 & 4
- Active Ingredient(s): Thifensulfuron-methyl, tribenuron-methyl, fluroxypyr
- Registered and Supported Tank-mix Options: Acapela®, Assert®, Axial® / Epic®, Banvel® II, Brazen II™, Cirray™, Clodinafop, Everest® 3.0AG / Sierra® 3.0AG, MCPA Ester, 2,4-D Ester, Puma® Advance, Simplicity™ / Simplicity™ GoDri,
- UTiming: Wheat: 2-leaf to flag-leaf stage; oats: 3-leaf to flag-leaf stage; winter wheat: 3-tiller to just before the flag leaf (spring application)

Traxos®, Trondus™, Varro®. Please refer to FMC Tank-Mix Policy on Page 79.

Crop Rotation:

Replant Interval	Rotational Crop
Following year	Alfalfa, barley, canola, dry beans, faba beans, field corn, flax, forage grasses, lentils, mustard, oats, peas, potatoes, rye, wheat, soybeans, sugar beets, sunflowers or fields can be summer fallowed

Application Information:

Rates and Packaging: One (1) case treats 40 acres. One case is 486 g + 3.4 L.

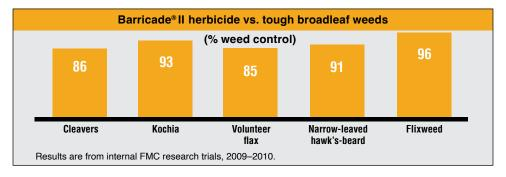
Surfactant: Add a registered non-ionic surfactant (NIS) at 2 L per 1000 L of spray solution (0.2% v/v). When tank-mixing with a grass herbicide, use the surfactant provided with that product. Do not use an additional surfactant unless otherwise indicated on the label.

Water Volume: Ground application - 5 US gal/ac (50 L/ha)

Can be aerial applied.

Rainfastness: One (1) hour

Mixing Instructions: Please refer to the FMC Herbicide Mixing Instructions on Page 76.







Broadleaf control

Canada thistle1

Cleavers (1 to 6 whorls), (1 to 9 whorls)3

Common chickweed

Cow cockle

Common ragweed (up to 10 cm)3

Dandelion³ (spring and fall rosettes up to 15 cm)

Flixweed

Hemp-nettle (control <10cm); (1 to 8 leaf)3

Kochia (up to 10 cm; including Group 2 resistant

biotypes)

Lamb's-quarters

Narrow-leaved hawk's-beard (<10cm)

Night-flowering catchfly (<10cm)

Redroot pigweed

Round-leaved mallow (1-5 leaf)

Russian thistle

Scentless chamomile3

Shepherd's purse (up to 20 cm)

Smartweed (Lady's-thumb)

Sow thistle (perennial)

Stinkweed

Stork's-bill (1-6 leaf)

Tufted vetch (up to 15 cm)³

Volunteer canola (2 to 4 leaf)2

Volunteer flax (12 cm in height)

White cockle³

Wild carrot (up to 15 cm)1,3

Wild buckwheat

Wild mustard

- ¹ Suppression.
- ² Excluding Group 2 herbicide tolerant varieties, unless Barricade® II herbicide is tank-mixed with MCPA Ester
- 3 When tank-mixed with MCPA Ester

Unless otherwise noted, apply to young and actively growing weeds that are less than 10 cm in height or width.



Notes:			

Refer to the Barricade® II herbicide labels for complete use instructions.



Your first line of defense against cleavers and chickweed in canola

- Early, extended control of cleavers and suppression of common chickweed in front of canola, mustard and camelina
- Unique Group 13 mode of action for resistance management
- Does not require incorporation and is taken up by the roots of germinating cleavers, and chickweed upon activation
- Crops: Canola, mustard, camelina
- Chemical Group: Group 13
- Active Ingredient(s): Clomazone
- Registered and Supported Tank-mix Options:

Glyphosate, Aim® EC herbicide, Aim® EC herbicide + glyphosate, Aim® EC herbicide + glyphosate + Pardner® herbicide, Aim® EC herbicide + glyphosate + Nufarm Koril® 235 Liquid herbicide, Bromotril® 240 EC herbicide, Bromotril® II 240 EC herbicide, CF herbicide (on registered crops), IPCO Brotex® 480 Liquid herbicide or IPCO Brotex® 4AT, IPCO Brotex® 240 Liquid herbicide, IPCO Octagon herbicide. Please refer to FMC Tank-Mix Policy on Page 79.

- Timing: Pre-seed in front of canola, mustard and camelina.
- © Crop Rotation:

Replant Interval (Months)	Rotational Crop
Immediately	Canola Mustard, camelina (low rate of Command® Charge A herbicide only)
4	Winter wheat
Following spring	Beans (white, kidney, snap), corn (field, sweet), peas, potatoes, spring & durum wheat, spring barley, oats, lentils
16	All other crops

Drought conditions in the year prior to seeding rotational crops may result in higher levels of Command® 360 ME herbicide in the soil. To reduce the possibility of injury to rotational crops, use good agronomic practices.

? Application Information: Early-season control only. An in-crop herbicide application will be required. Can be used in front of any variety of herbicide-tolerant canola. Requires a minimum 1/4" of rain, at once, for activation.

Rates and Packaging: Canola: 134 mL/ac (330 mL/ha or 40 acres per jug). Mustard and camelina: 101 mL/ac (250 mL/ha or 53 acres per jug). 2 x 5.4 L jugs/case

Surfactant: None required

Water Volume: 10 US gal/ac (100 L/ha)

Mixing Instructions: Fill spray tank one-half to two-thirds full of water. With agitator operating, add the recommended amount of ingredients using the **WAMLEGS** order. Please refer to the FMC Herbicide Mixing Instructions on Page 76.

Weeds Controlled: Extended control of cleavers (cleavers not emerged at application), suppression of chickweed in canola.





Rowatt, SK. Photo taken July 14, 2019

Notes:		

Refer to the Command® 360 ME herbicide label for complete use instructions.



The most complete broadleaf burnoff label available to canola growers with added extended activity on cleavers and chickweed

- · Multiple modes of action to battle weed resistance
- Crops: All herbicide tolerant canola and mustard
- Chemical Group: Groups 13 & 14
- Active Ingredient(s): Clomazone, Carfentrazone-ethyl
- Registered and Supported Tank-mix Options:

Glyphosate, Glyphosate + Pardner® herbicide, Glyphosate + Nufarm Koril® 235 Liquid herbicide, Bromotril® 240 EC herbicide, Bromotril® II 240 EC herbicide, IPCO Brotex® 240 Liquid herbicide, IPCO Brotex® 480 Liquid herbicide or IPCO Brotex® 4AT. Please refer to FMC Tank-Mix Policy on Page 79.

- Timing: Pre-seed in front of canola, mustard.
- Crop Rotation:

Replant Interval	Rotational Crop
Immediately	Canola, mustard (low rate of Command® Charge A herbicide only)
4 months	Winter wheat
Following spring	Beans (white, kidney, snap), corn (field, sweet), peas, potatoes, spring & durum wheat, spring barley, oats, lentils
16 months	All other crops

If there is a lack of adequate or normal soil moisture due to drought conditions following an application of Command® Charge herbicide, the minimum rotational crop interval listed in the table must be extended for one additional year and a representative bioassay of the field must be conducted with the potential rotational crop and adequate soil moisture to determine the crop sensitivity to Command® Charge herbicide.

? Application information:

Rates and Packaging: 2 x 5.4 L jugs of Command® Charge A Herbicide – 101-135 mL/ac *

2 x 1.2 L jugs of Command® Charge B Herbicide – 30 mL/ac

80 or 106 acres per case

*For mustard, use 101 mL/ac. For canola, use 135 mL/ac

Surfactant: None required if tank-mixed with glyphosate. If sprayed without glyphosate, add a non-ionic surfactant at 0.25% v/v or Merge® at 1% v/v.

Water Volume: 10 US gal/ac (100 L/ha)

Rainfastness and Moisture Activation Requirement:

Command® Charge A herbicide – Requires 1/4" of rain, at once, for activation in the soil Command® Charge B herbicide – is rapidly absorbed through the foliage of plants. Rainfall soon after application may reduce efficacy.


Mixing Instructions: Fill spray tank one-half to two-thirds full of water. With agitator operating add the recommended amount of ingredients using the **WAMLEGS** order. Please refer to the FMC Herbicide Mixing Instructions on Page 76.

WEEDS AND CROP USES

When used as directed, Command® Charge A herbicide will provide extended control of cleavers and suppression of chickweed for up to 4 weeks. Command® Charge B herbicide will provide burnoff control of the listed, emerged weeds up to ten (10) cm in height, or as specified.



Weeds Controlled at 80 acres/case rate		
Burnoff and Extended Weed Control		
Chickweed (suppression)	Cleavers (emerged and emerging)	
Emerged and Burnoff		
Canola, volunteer, including glyphosate-tolerant Carpetweed Cleavers Cocklebur Flixweed Jimsonweed Kochia Lamb's-quarters, common Mallow, round-leaved Morning glory Mustard, tansy Nightshade, black Nightshade, Eastern black	Nightshade, hairy Pennycress, field (stinkweed) Pigweed, prostrate Pigweed, redroot Pigweed, smooth Pigweed, tumble Purslane, common Shepherd's purse Smartweed, Pennsylvania (seedling) Thistle, Russian (up to 5 cm tall) Velvetleaf Waterhemp, common Waterhemp, tall	



Source - FMC Internal Trials, Portage la Prairie, MB, 2020

Command® Charge herbicide provides a MMOA complete solution control on cleavers

- Whitening is evidence of the Group 13 soil applied extended active ingredient
- The brown necrotic tissue is evidence of the burnoff Group 14 component
- The yellowing observed is evidence of the Group 9 control



Viking, AB, Date of Application May 18, 2022 Date of Photographs June 7, 2022

Refer to the Command® Charge herbicide labels for complete use instructions.

25





Helps eliminate your toughest weeds from shoots to roots

Express® Brand herbicides - One trusted brand, multiple options

Select pre-seed weed control based on:

Agronomic requirements
 Wee

Weed control

· Cropping plans

	Express® SG herbicide	Express® PRO herbicide	Express® FX herbicide
Chemical Groups (tank-mixed with glyphosate)	Groups 2 & 9	Groups 2 & 9	Groups 2, 4 & 9
Active Ingredient(s):	Tribenuron-methyl	Tribenuron-methyl, metsulfuron-methyl	Tribenuron-methyl, dicamba
Pre-Seed Crop Flexibility	Wheat (spring, durum, winter), barley, oats, canary seed, pulses (dry bean, faba bean, lupin, field pea, soybean)†, alfalfa†, grasses†	Wheat (spring, durum, winter), barley, oats	Wheat (spring, durum, winter), barley, oats
Key Weeds (tank-mixed with glyphosate)	Dandelion, flixweed, narrow-leaved hawk's- beard, stinkweed, volunteer canola*, wild buckwheat (3-leaf)	Up to 15 days of extended control of cleavers, dandelion, narrow-leaved hawk's- beard, volunteer canola*	Kochia (Group 2 & 9 resistant biotypes) dandelion, flixweed, narrow- leaved hawk's-beard, stinkweed, volunteer canola*
Timing	- Pre-seed burnoff - Chemfallow - Post-harvest	- Pre-seed burnoff - Chemfallow - Post-harvest prior to seeding cereals	- Pre-seed burnoff - Chemfallow - Post-harvest
Fit	Maximum cropping flexibility & application timing	Extended control in cereals	Proactive resistance management Control of Group 2 & 9 resistant kochia

[†] Injury to pulse crops, soybeans, grasses and alfalfa may occur on coarse textured soils, low in organic matter (less than 3%), or in fields with variable soils, gravelly areas, sandy areas or eroded knolls.

Refer to the Express® Brand herbicide labels for complete use instructions.

^{*} Will not provide extended control of volunteer Group 2 herbicide tolerant canola.



Proactive resistance management with uncompromising burnoff performance

- Three modes of action when tank-mixed with glyphosate
- Enhanced control of key weeds like kochia, dandelion, narrow-leaved hawk's-beard, volunteer canola
- · Systemic activity all the way down to the root, so weeds won't grow back
- Crops: Wheat (spring, durum, winter), barley, oats
- Chemical Groups: Groups 2, 4 & 9 when tank-mixed with glyphosate
- Active Ingredient(s): Tribenuron-methyl, dicamba
- Registered and Supported Tank-mixes:
 Must be tank-mixed with glyphosate. Aim® EC herbicide, 2,4-D Ester, CF herbicide (on registered crops), SZ-75 herbicide, Focus® herbicide (spring/winter wheat), Authority® 480 herbicide (spring/durum wheat). Please refer to FMC Tank-Mix Policy on Page 79.
- Timing: Add Express® FX herbicide to your glyphosate for pre-seed, chemfallow or post-harvest.

 Registered crops may be seeded a minimum of 24 hours after a pre-seed application of Express® FX.
- Crop Rotation:

Replant Interval	Rotational Crop
Following year	Any crop may be seeded after a pre-seed burnoff or chemfallow application
	Spring/durum wheat, barley and oats after post-harvest application
Following spring	Canola, field corn, lentils, soybean or white beans after a post-harvest application occurring prior to October 1.

Application Information

Rates and Packaging: One (1) case treats 80 acres. One case is 2 x 1.86 kg.

Surfactant: No additional surfactant is required when tank-mixed with 0.5 REL glyphosate/acre

Water Volume: 5 US gal/ac (50 L/ha)

Mixing Instructions: Please refer to the FMC Herbicide Mixing Instructions on Page 76.

Weeds Controlled (Express® FX herbicide plus 0.5 L/ac glyphosate equivalent)†:		
Canada fleabane (including Gr. 9 resistant biotypes) Common ragweed Kochia (including Gr. 2 & 9 resistant biotypes)	Narrow-leaved hawk's-beard Scentless chamomile ¹	Up to 8 cm
Cleavers Dandelion Downy brome Flixweed Giant foxtail Green foxtail Hemp-nettle Lady's-thumb Lamb's-quarters Persian darnel Redroot pigweed	Russian thistle Stinkweed Tufted vetch¹ (up to 15 cm) Volunteer barley Volunteer canola (including glyphosate-tolerant varieties) Volunteer flax Volunteer wheat Wild carrot¹ (up to 10 cm) Wild mustard Wild oats	Up to 15 cm
Cow cockle		Up to 3 leaf
Wild buckwheat		Up to 8 leaf
Canada thistle ¹ , Common chickweed	White cockle ¹	Rosette

¹ Suppression.

Refer to the Express® FX herbicide label for complete use instructions.

[†] Original 360 g/L formulation.



Professional strength burnoff with extended control

- Provides up to 15 days of extended control[†] on key broadleaf weeds, including cleavers, dandelion, narrow-leaved hawk's-beard and volunteer canola[†]
- Crops: Pre-seed burnoff application prior to seeding wheat (spring, winter, durum), oats and spring barley. Also used in chemfallow and post-harvest applications prior to seeding wheat, oats or barley the following spring.
- Chemical Group: Groups 2 & 9 when tank-mixed with glyphosate
- Active Ingredient(s): Tribenuron-methyl, metsulfuron-methyl
- Registered and Supported Tank-mixes:

 Express® PRO herbicide must be tank-mixed with glyphosate, Aim® EC herbicide,

 CF herbicide (on registered crops). Please refer to FMC Tank-Mix Policy on Page 79.
- Timing: Pre-seed: Wait a minimum of 24 hours after applying Express® PRO herbicide and glyphosate before planting wheat (spring, durum, winter), barley or oats.

Note: Do not use on highly variable soils that have gravelly or sandy areas, eroded knolls or calcium deposits. Heavy rainfall soon after application may result in visual crop injury or possible yield reduction. Conditions such as thin crop stand, sandy soil or low soil organic matter may increase the severity of injury.

Chemfallow: Allow at least 10 days after treatment before tillage.

Post-harvest: Apply to fields where wheat, barley or oats will be seeded next spring. *Note: Limit of one (1) application of metsulfuron products per growing season.*

Crop Rotation:

Replant Interval	Rotational Crop
24 hours:	Wheat (spring, durum and winter) and spring barley, oats
	Canola, faba beans, field corn, field peas, soybeans, lentils,
10 months:	dry beans and flax. Oats, wheat (spring or durum), barley or winter
	wheat may be seeded any time in the following season.

Application Information:

Rates and Packaging: One (1) jug treats 80 acres. One case is 8 x 567g.

Water Volume: 5 US gal/ac (50 L/ha)

Mixing Instructions: Please refer to the FMC Herbicide Mixing Instructions on Page 76.

¹ Excluding Group 2 herbicide tolerant canola.

[†] Degree and duration of extended control is dependent on weed infestation levels, and on environmental conditions at and following treatment.



(Express® PRO herbicid	Stage	
Canada fleabane Cleavers ^E Common ragweed	Narrow-leaved hawk's-beard ^E Scentless chamomile Night flowering catchfly ¹	Up to 8 cm
Chickweed		1 - 6 leaf
Dandelion ^E Downy brome Flixweed Giant foxtail Green foxtail Hemp-nettle Kochia (except Group 2 & 9 resistant biotypes) Lady's-thumb Lamb's-quarters Persian darnel Redroot pigweed	Russian thistle Stinkweed Tufted vetch¹ Volunteer barley Volunteer canolaE* (including glyphosate tolerant) Volunteer flax Volunteer wheat Wild carrot¹ Wild mustard Wild oats	Up to 15 cm
Cow cockle	Wild buckwheat	Up to 3 leaf
White cockle	Canada thistle ¹	Rosette

¹ Suppression.

 $^{^{\}text{E*}}=$ Will not provide extended control of Group 2 herbicide tolerant canola.



Location: Kelburn Farm, MB

[†] Original 360 g/L formulation.

E= Extended control.



Excellent burnoff weed control helps maximize cropping flexibility

- When added to glyphosate, it provides enhanced control of hard-to-kill broadleaf weeds while helping maximize cropping flexibility.
- · Gets right to the root of your weed problems with systemic activity.
- Crops:

Pre-seed burnoff application prior to seeding	Spring wheat (including durum), winter wheat, spring barley, oats, canary seed, pulse crops (including dry bean, faba bean, field pea, lupin and soybean), alfalfa, red clover, alsike clover smooth bromegrass, meadow bromegrass, timothy and creeping red fescue. And in-crop application for pasture and rangeland and tribenuron-methyl tolerant sunflowers (e.g. ExpressSun® Sunflowers SU7)
New minor use registration:	Express® SG herbicide pre-seed application for the following minor use crops (for forage and seed production): Yellow sweet clover, sainfoin, hybrid bromegrass, meadow fescue, tall fescue, slender wheatgrass, crested wheatgrass

- Timing: Pre-seed burnoff, chemfallow and post-harvest applications.
- Chemical Group: Groups 2 & 9 when tank-mixed with glyphosate
- Active Ingredient(s): Tribenuron-methyl
- Registered and Supported Tank-mixes:

2,4-D Ester, Engenia® herbicide (dicamba-tolerant soybeans/ preseed only), Express® SG herbicide must be tank-mixed with glyphosate with or without labelled tank-mix partners, when applied before seeding, Aim® EC herbicide, Authority® Supreme herbicide (field pea, soybeans, Authority® 480 herbicide (faba bean, soybean, field pea, spring and durum wheat), Focus® herbicide (spring and winter wheat, soybeans, field peas), CF herbicide (on registered crops), SZ-75 herbicide Roundup Xtend™ herbicide with, VaporGrip® Technology (dicamba-tolerant soybeans/ preseed only), XtendiMax® herbicide (dicamba-tolerant soybeans/ preseed only)

Registered and Supported Tank-mixes for ExpressSun® sunflowers

Assure® II herbicide at labelled rates + Merge at 0.5-1% v/v or SURE-MIX at 0.5% v/v, Poast® Ultra Liquid Emulsifiable herbicide at 190 mL/ac, Select®, Centurion®, OR Shadow® RTM herbicide at 80 mL/ac + Amigo® adjuvant at 1% v/v. Please refer to FMC Tank-Mix Policy on Page 79.

Crop Rotation:

Replant Interval	Rotational Crop	
Pre-seed burnoff	Any crop may be seeded the year following a pre-seed burnoff.	
Chemfallow	Allow at least 10 days after treatment before tillage. Any of the above crops can be seeded 24 hours after application. Canola and flax can be seeded two (2) months after application	
Fall Application	Seed winter wheat a minimum of 24 hours after application. Next spring you can seed spring wheat (including durum), spring barley, oats, field corn, canary seed or pulse crops (including chickpea, dry bean, faba bean, field pea, lentil, lupin and soybean), canola, flax, alfalfa, red clover or alsike clover, smooth bromegrass, meadow bromegrass, timothy, creeping red fescue, crested wheatgrass, slender wheatgrass, meadow fescue, tall fescue, hybrid bromegrass, yellow sweet clover and sainfoin	



② Application Information:

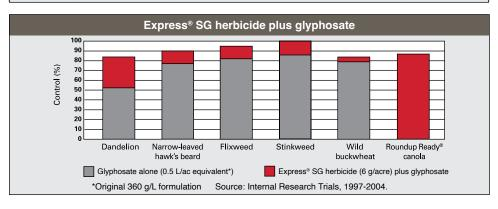
Rates and Packaging: One jug treats 80 acres (6 g/ac). One case is 8 x 486g.

Water Volume: 5 US gal/ac (50 L/ha)

Mixing Instructions: Please refer to the FMC Herbicide Mixing Instructions on Page 76.


*Note: For pre-seed applications in the spring, injury to pulse and forage crops may occur on coarse-textured soils, low in organic matter (less than 3%) or in fields with variable soils, gravelly areas, sandy areas or eroded knolls. Avoid planting crops in soils containing more than 50% sand.

W (Express® SG herbicide	Stage	
Canada fleabane Common ragweed	Narrow-leaved hawk's-beard Scentless chamomile ¹	Up to 8 cm
Dandelion Downy brome Flixweed Giant foxtail Green foxtail Hemp-nettle Kochia (except Group 2 & 9 resistant biotypes) Lady's-thumb Lamb's-quarters Persian darnel Redroot pigweed	Russian thistle Stinkweed Tufted vetch¹ Volunteer barley Volunteer canola (including glyphosate tolerant) Volunteer flax Volunteer wheat Wild carrot (up to 10 cm)¹ Wild mustard Wild oats	Up to 15 cm
Cow cockle	Wild buckwheat	Up to 3-leaf
White cockle ¹	Canada thistle ¹	Rosette
Common chickweed		Up to 8-leaf
¹ Suppression. [†] Original 360 g/L formulation		









Treated with Heat® LQ herbicide + glyphosate Treated with Express® SG herbicide + glyphosate

Notes:			

Refer to the Express® SG herbicide label for complete use instructions.



A unique combination of Group 14 and 15 actives in one product providing complete spectrum broadleaf and grassy extended weed control along with enhanced pre-seed burndown

- · Multiple modes of action for resistance management
- Crops: Spring wheat (except durum), winter wheat, lentils, field corn, field peas, soybeans, sunflowers.
- Chemical Groups: Groups 14 & 15
- Active Ingredient(s): Pyroxasulfone + carfentrazone-ethyl
- Registered and Supported Tank-Mix Options:

 Glyphosate, 2,4-D Amine / Ester (spring and winter wheat, except durum), Engenia™
 herbicide, Express® SG herbicide (soybean, spring (except durum) and winter wheat, field
 peas), Express® FX herbicide (spring (except durum) and winter wheat), Intruvix™ herbicide,
 Roundup Xtend™, XtendiMaX®. Please refer to FMC Tank-Mix Policy on Page 79.
- Use Timing: Focus® herbicide can be applied pre-plant or pre-emergence. Requires a minimum 1/2" of moisture, at once, for activation. Should be planted a minimum 2.5 cm deep for wheat, corn and lentils; minimum 4 cm deep for soybeans.

FALL APPLICATION - Focus® herbicide may be applied with glyphosate in the fall to control labeled emerged weeds. A fall application of Focus® herbicide will also provide early-season control or suppression of labelled weeds the following spring. Focus® herbicide should be applied to the stubble or soil surface and allow moisture from rainfall or snow to move the product into the soil. Do not mechanically incorporate in the fall or spring as this can destroy the herbicide barrier and allow weeds to escape. Do not apply to frozen soils or existing snow cover to prevent Focus® herbicide runoff.

Crop Rotation:

Replant Interval (Months)	Rotational Crop
0	Field corn, field peas, lentils, soybeans, sunflowers, wheat (winter and spring, except durum)
12	Barley, canola, chickpeas, durum wheat, flax, mustard, oats, safflower
24	Sugar beets

If there is a lack of adequate or normal soil moisture due to drought conditions following an application of Focus® herbicide, the minimum rotational crop interval described above must be extended for one additional year and a representative bioassay of the field must be conducted with the potential rotational crop and adequate soil moisture to determine the crop sensitivity to Focus® herbicide.

Application Information: Apply pre-plant or post-seed (up to three (3) days after seeding). Application early (pre-plant) increases activation potential by spring showers. Post-seed application should be considered in higher disturbance seeding operations.



Acres/jug	Soil Texture	O.M.
33	medium-fine/fine	> 3-7%
40	coarse/medium	1-3%

- Apply at 33 or 40 ac/jug, based on soil characteristics
- · Apply with or without glyphosate. Apply with glyphosate if weeds are emerged and actively growing.
- Apply only once per 12-month period.
- Do not apply Authority® Supreme herbicide (or any other product containing pyroxasulfone) in the spring to fields that were treated with applications of Focus® herbicide (or any other product containing pyroxasulfone) during the previous fall. DO NOT follow a fall application of Focus® herbicide (or any other product containing pyroxasulfone) with a spring application of Authority® 480 herbicide (or any other product containing sulfentrazone) to fields where spring wheat will be planted.
- Focus® herbicide controls weeds germinating within the soil herbicide barrier, located in the upper part of the soil profile.

Rates and Packaging: 4 x 4.5 L jugs per case. Each 4.5 L jug treats 33 acres / jug at 136 mL/ac (336 mL/ha) or 40 acres / jug at 113 mL/ac (280 mL/ha).

Water Volume: 10 US gal/ac (100 L/ha)

Mixing Instructions: Fill spray tank one-half to two-thirds full of water. With agitator operating, add the recommended amount of ingredients using the **WAMLEGS** order. Please refer to the FMC Herbicide Mixing Instructions on Page 76.

Weeds registered for extended control

Annual grasses

Wild oats¹; annual bluegrass; barley foxtail¹; foxtail (green, yellow, giant¹); barnyard grass; downy brome; Italian ryegrass; Japanese brome; large crabgrass

Annual broadleaf weeds

Redroot pigweed; green pigweed; cleavers; common waterhemp; Eastern black nightshade; kochia¹; lamb's quarters¹; stinkweed¹; velvetleaf; wild buckwheat¹; wild mustard¹; wormseed mustard

Emerged Weeds Controlled

Rate: 113 mL/ac or 40 acres/jug


Common mallow, round-leaved; flixweed; lamb's-quarters; morning glory; mustard, tansy; nightshade, black (up to 5 cm tall), Eastern black (up to 5 cm tall) and hairy; pennycress, field (stinkweed); smartweed, Pennsylvania (seedling); pigweed, prostrate, smooth and tumble; Pigweed, redroot; purslane, common; velvetleaf; waterhemp, tall and common

Rate: 136 mL/ac or 33 acres/jug

All the weeds controlled at 113 mL/ac plus the following: carpetweed; cleavers; cocklebur; jimsonweed; kochia; nightshade, black and Eastern black; thistle, Russian (up to 5 cm tall); shepherd's purse; canola, volunteer, including glyphosate-tolerant

¹ Suppression





FMC Internal Trial. Hanley, SK 2020		
Notes:		

Refer to the Focus® herbicide label for complete use instructions.



Intruvix™ II herbicide consistently provides quick and lasting burnoff control of tough weeds like kochia, narrow-leaved hawk's-beard and volunteer canola in front of cereals

- · Fast burning activity with the power of systemic action on broadleaf weeds
- Extensive burnoff of over 50 broadleaf weeds in front of cereal crops
- · Cleaner fields without the worry of resistant weed escapes
- · Multiple modes of action to battle weed resistance
- Crops: Wheat (spring, durum, winter), spring barley, oats
- Chemical Group: Groups 2, 4, 14 & 9 when tank-mixed with glyphosate
- O Active Ingredient(s): Tribenuron-methyl + dicamba + carfentrazone-ethyl
- Registered and Supported Tank-mixes:
 Glyphosate, 2,4-D Ester, Authority® 480 herbicide (spring and durum wheat). Please refer to FMC Tank-Mix Policy on Page 79.
- Timing: Pre-seed burnoff and chem-fallow
- Crop Rotation:

Replant Interval	Rotational Crop
After 24 hours	Wheat (spring, durum, winter), barley, oats,
Following year Pre-seed / Chemfallow	Any crop

Application information:

Rates and Packaging: One (1) case treats 160 acres - 40 acres per jug. 4 x 2.58 kg jugs per case.

Surfactant: Intruvix™ II herbicide needs to be tank mixed with a minimum 0.5 REL glyphosate/acre

Water Volume: 10 US gal/ac (100 L/ha)

Mixing Instructions: Fill spray tank one-half to two-thirds full of water. With agitator operating, add the recommended amount of ingredients using the **WAMLEGS** order. Please refer to the FMC Tank-Mix Policy on Page 79.

Mixing Order: Recommended mixing order is as follows:

- Intruvix[™] II herbicide
- 2. Glyphosate

Rainfastness: Rainfall soon after application may reduce efficacy.



Weeds Controlled

(Intruvix[™] II herbicide plus 0.5 L/ac glyphosate equivalent):

Canada fleabane (up to 8 cm)
Canada thistle (rosette)¹
Carpetweed (up to 10 cm)
Cleavers (up to 15 cm)
Cocklebur (up to 10 cm)
Common ragweed (up to 8 cm)
Common waterhemp (up to 10 cm)

Cow cockle (up to 3 leaf) Dandelion (up to 15 cm)

Downy brome Flixweed

Foxtail (giant, green) (up to 15 cm) Hairy nightshade (up to 15 cm) Hemp-nettle (up to 15 cm) Jimsonweed (up to 10 cm)

Kochia (up to 10 cm)(Incl. Group 2 & 9 biotypes)

Lady's thumb (up to 15 cm) Lamb's-quarters (up to 15 cm)

Morning glory

Narrow-leaved hawk's-beard (up to 8 cm)
Nightshade (Eastern black, black) (up to 10 cm)
Pennsylvania smartweed (seedling) (up to 10 cm)
Persian darnel (up to 15 cm)

Prostrate pigweed (up to 10 cm) Purslane (common) (up to 10 cm) Redroot pigweed (up to 15 cm) Round-leaved mallow (up to 10 cm) Russian thistle (up to 15 cm) Scentless chamomile (up to 8 cm)1 Shepherd's purse (up to 10 cm) Smooth pigweed (up to 10 cm) Stinkweed (up to 10 cm to tall) Tansy mustard (up to 10 cm) Tumble pigweed (up to 10 cm) Velvetleaf (up to 10 cm) Volunteer barley (up to 15 cm) Volunteer canola (Including glyphosate tolerant) (up to 15 cm) Volunteer flax (up to 15 cm) Volunteer wheat (up to 15 cm) Waterhemp (tall) (up to 10 cm)

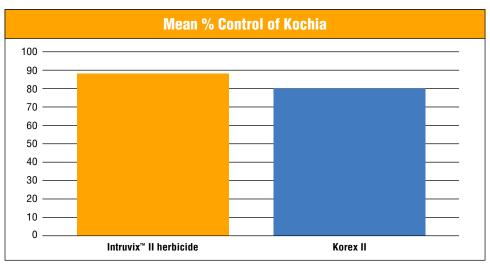
White cockle (rosette)¹
Wild buckwheat (up to 8 leaf)
Wild mustard (up to 15 cm)
Wild oats (up to 15 cm)

(Intruvix[™] II herbicide plus 0.9 L/ac glyphosate equivalent):

All weeds listed above plus: Annual blue grass Annual sow thistle Crab grass (large and smooth)

Narrow-leaved vetch Prickly lettuce Shepherd's purse


[†] Original 360 g/L formulation




Source: 2020 Summary across 3 trials 7-14 DAA

¹ Suppression.





Source: 2023 FMC Internal Trials. Lethbridge, AB *Rate 0.5 L/ac REL



Source: 2023 FMC Internal Trials. Lethbridge, AB *Rate 0.5 L/ac REL



- Proven broadleaf control for brown and oriental mustard, canola and sunflowers
- · Control of wild mustard
- · Registered for minor use on Brassica carinata
- Crops: Canola, Brassica carinata, brown mustard, oriental mustard, sunflowers
- Chemical Group: Group 2
- Active Ingredient(s): Ethametsulfuron-ethyl
- Packaging: 8 x 320 g jugs per case
- **%** Tank-mix Options:

For grass and broadleaf control in canola only, tank-mix Assure® II, Poast® Ultra or Lontrel®. Please refer to the FMC Tank-Mix Policy on Page 79.

C Timing:

Canola: 2-leaf stage up to the initiation of bolting and before crop canopy closure. **Brown and Oriental mustard,** *Brassica carinata*: 4-leaf to late rosette stage.

Sunflower: 2-leaf to 8-leaf stage.

Weeds: Apply early when weeds are actively growing.

© Crop Rotation:

Replant Interval (Months)	Rotational Crop
10	Spring wheat, durum, barley, oats, flax
22	Alfalfa, canary grass, canola, dry beans, faba beans, fescue, lentils, peas, red clover, tame mustard

? Application Information:

Crop	Staging	Rates	
Canola, including rapeseed 2 leaf to beginning of bolting		8 g/ac or 12 g/ac	
Brown condiment mustard oriental mustard	4 leaf to late rosette stage	8 g/ac	
Sunflower	2 - 8 leaf stage (14 - 45 cm in height)	8 g/ac or 12 g/ac	

Must use a surfactant with Muster® herbicide. Use Agral 90, or Ag-Surf, or Super Spreader. **Caution:** Application prior to the 2-leaf stage of canola or 4-leaf stage of brown condiment mustard and oriental mustard (condiment and oilseed types), or to sandy soil or low soil organic matter may increase the severity of injury.

Mixing Instructions: Please refer to the FMC Herbicide Mixing Instructions on Page 76.

Broadleaf control		
Flixweed (spring seedlings)	Redroot pigweed ²	
Green smartweed Stinkweed¹ (1–4 leaf)		
Hemp-nettle Wild mustard		
¹ Controlled at high rate of Muster® herbicide – 12 g/ac or 8 g/ac when tank-mixed with Assure® II. ² Suppressed at high rate of Muster® herbicide – 12 g/ac.		

Refer to the Muster® herbicide label for complete use instructions.





- Pinnacle® SG herbicide with Solumax® soluble granules is a sulfonylurea herbicide for soybeans, thifensulfuron-methyl tolerant camelina (SES1154HR) and field tomatoes
- Powered by Solumax soluble granules for effective and consistent weed control, and easier, more consistent sprayer cleanout that reduces risk to subsequently sprayed crops
- Ocrops: Camelina (SES1154HR thifensulfuron-methyl tolerant), soybeans, field tomatoes
- Herbicide Group: Group 2
- Active Ingredient(s): Thifensulfuron-methyl
- Packaging: 8 x 240 g jugs per case
- © Crop Rotation: Any crop the following year

Mixing Instructions: Please refer to the FMC Herbicide Mixing Instructions on Page 76.

Weeds Controlled and Application Information					
Crop	Weeds	Rate	Application Timing	Application Information	
Soybeans, field tomatoes	Lady's-thumb Redroot pigweed Wild mustard	3.3 g/ac + NIS Soybeans: Apply post-emergent from the first fully expanded trifoliate leaf to before the		Soybeans: Add a registered non-ionic surfactant (NIS) such as Agral® 90 or Ag-Surf® at 1 L per 1000 L of	
	Lady's-thumb Lamb's- quarters Redroot pigweed Velvetleaf Wild mustard	4.8 g/ac + NIS	trifoliate leaf to before the initiation of flowering. Target weeds when they are small. Tomatoes: Apply post-emergent 3 weeks after transplanting in the field. Weeds should be less than 10 cm (4 in. tall or across. Weeds that emerge after treatment will not be controlled. Because varieties differ in their tolerance to herbicide to a small area of each variety prior to adoption as a field practice. or Ag-Surf® at 1 L per 1000 is spray solution (0.1% v/v). For more consistent control velvetleaf, add 28% UAN at 4 L per 100 L of spray solution (4% v/v). Tomatoes: Add a registered non-ionic surfactant (Agral® 90 only) at 2.0 L per 1,000 L of spray solution (0.2% v/v). For more consistent control velvetleaf, add 28% UAN at 4 L per 100 L of spray solution (2% v/v). Tomatoes: Add a registered non-ionic surfactant (Agral® 90 only) at 2.0 L per 1,000 L of spray solution (0.2% v/v). For more consistent control velvetleaf, add 28% UAN at 4 L per 100 L of spray solution (2% v/v). Tomatoes: Add a registered non-ionic surfactant (Agral® 90 only) at 2.0 L per 1,000 L of spray solution (0.2% v/v). For more consistent control velvetleaf, add 28% UAN at 4 L per 100 L of spray solution (0.2% v/v). Tomatoes: Add a registered non-ionic surfactant (Agral® 90 only) at 2.0 L per 1,000 L of spray solution (0.2% v/v). For more consistent control velvetleaf, add 28% UAN at 4 L per 100 L of spray solution (0.2% v/v).		
Thifensulfuron- methyl tolerant camelina (SES1154HR) only	Lady's-thumb Lamb's- quarters Redroot pig- weed Velvetleaf Wild mustard	4.8 g/ac + NIS	Apply post-emergent up to 60 days before harvest, to young actively growing weeds less than 10 cm tall or across. Weeds that emerge after treatment will not be controlled. Do not make more than 1 application per year in thifensulfuron-methyl tolerant camelina.	Add a registered non-ionic surfactant (Ag-Surf®, Agral® 90 or Citowett® Plus) at 1L per 1000L of spray solution (0.1% v/v) OR a crop oil concentrate (such as Sure-Mix® at 0.5 L per 100L of spray solution (0.5% v/v) OR Assist® at 1-2L per hectare. Use a minimum spray volume of 100 L/Ha. Do not apply by air.	

Refer to the Pinnacle® herbicide label for complete use instructions.



Custom herbicides as unique as your fields

Every farm is unique. Every field is different. Now, you can choose from 21 different PrecisionPac® herbicides to customize your weed control program for each individual field, based on your agronomic needs. Thanks to a revolutionary new dispensing system, your crop protection retailer can create high-performing PrecisionPac® herbicides that match your agronomic needs, in exactly the right amount for your field size or sprayer tank. No more left-over herbicide, no more measuring or guesswork. PrecisionPac® herbicides can save time and money while enhancing your weed control.

How it works: After scouting the field, identifying key weeds and evaluating other important agronomic factors, your retailer will help you choose the appropriate PrecisionPac® herbicide solution. Each system can hold up to 6 different active ingredients that can be combined in various ratios to create the PrecisionPac® herbicide blend that best meets the agronomic needs of a specific field. The exact amount of herbicide is dispensed into a grower bag and labeled for easy identification.

PrecisionPac® herbicides are:



High Performing Weed Control



Completely Customized Weed Control



Easy to Use



Right Product, Right Rate, Right Acre



Multiple Modes of Action



Pick Length Of Herbicide Activity



Reduced Waste



Constantly Evolving





Thanks to the revolutionary dispensing technology of PrecisionPac® herbicides, you'll experience:

- Less time mixing and more time spraying
- · Less risk of errors; each bag is custom built for your field or sprayer tank size
- · Less herbicide and packaging, with single bags able to treat up to 320 acres
- 21 high-performing herbicides to match with your weed spectrum, including blends with both grassy and broadleaf weed control all in one bag

Cross-Spectrum Grassy and Broadleaf Weed Contro

CS-100-2525
 CS-75-2525
 CS-100-23235
 CS-75-23235

Non-Crop Weed Control

- NC-00439 NC-0050 DB-878 CF herbicide DB-878 PRO
- CF-18-50 CF-18-439 CF-09-878 CF-18-878

Extended Weed Control

• SZ-75 • SZ-0050

Post-Emergent Broadleaf Weed Control

MCPA Ester

• PP-2525 • PP-23235 • PP-3317 • DB-8454 • Ally®

2 4-D Ester

• DB-6654

• Perimeter® II

Other Products / Tank-mix Options

1 0111110101 11	MOTAL Editor	2,1 3 2001	
Notes:			

Refer to the PrecisionPac® herbicide labels for complete use instructions.





All-in-one grass and broadleaf weed control for wheat

- Predicade® herbicide is an all-in-one solution that excels at controlling the most challenging grass and broadleaf weeds, including Group 1 resistant wild oats
- Multiple modes of action for proactive resistance management
- · Offers excellent control while still providing flexible re-crop options
- Crops: Spring, durum and winter wheat
- Chemical Groups: Groups 2 & 4
- Active Ingredient(s): Tribenuron-methyl + thifensulfuron-methyl + thiencarbazone-methyl + fluroxypyr + MCPA
- Timing: Spring wheat and durum: 3-leaf to 6-leaf with 3 tillers, but prior to jointing (presence of first node)

Winter Wheat: Spring application from the 3 tiller stage and before the first node can be felt in the stem. DO NOT apply after the presence of the first node as crop injury may occur.

Under drought conditions, do NOT apply Predicade® herbicide if time between seeding and spraying exceeds 35 days.

© Crop Rotation:

Replant Interval	Rotational Crop
Following Year	alfalfa, barley, canola, field corn, field peas, flax, dry beans, lentils, mustard, oats, soybeans, spring and durum wheat or sunflowers

Broadleaf Weed Control					
Annual smartweed (green smartweed, lady's-thumb) Canada thistle¹ (top growth control) Cleavers (1-6 whorls) Common chickweed (1-6 leaf) Cow cockle Dandelion (< 15 cm in diameter) Flixweed Hemp-nettle	Kochia (including Groups 2 & 9 resistant biotypes; up to 10 cm) Lamb's-quarters Narrow-leaved hawk's-beard Night flowering catchfly Pale smartweed (1-6 leaf) Redroot pigweed Round-leaved mallow (1-5 leaf) Russian thistle Scentless chamomile (< 10 cm)	Shepherd's-purse (1-6 leaf) Sow thistle, perennial Stinkweed Stork's-bill (1-6 leaf) Volunteer canola (2-4 leaf) including Group 2 herbicide tolerant varieties Volunteer flax (< 12 cm) White cockle (< 10 cm) Wild buckwheat Wild mustard			
Grassy Weed Control					
Barnyard grass Green foxtail Japanese brome² (1-6 leaf)	Persian darnel ¹ Volunteer canary seed	Wild oats Yellow foxtail ¹			
¹ Suppression.					

² Control of spring-germinated Japanese brome. Suppression of overwintered Japanese brome. Best results are obtained after a pre-seed or burnoff application with a glyphosate herbicide.





② Application Information:

Rates and Packaging: One (1) case treats 40 acres.

One case is a co-pack of 486 g + 3.4 L + 8 L + 7.6 L

Water Volume: Minimum 5 US gal/ac (50 L/ha)

Rainfastness: Two (2) hours

Can be applied by ground or air


Mixing Order: Recommended mixing order is as follows:

1. Predicade® Broadleaf herbicide

Predicade® Grass herbicide
 Perimeter® II herbicide

4. MCPA Ester 600 Liquid herbicide

Mixing Instructions: Please refer to the FMC Herbicide Mixing Instructions on Page 76.



Predicade® herbicide sprayed June 5th, 2015, Oakville, MB Photo taken 21 DAA

Notes:				
	-			

Refer to the Predicade® herbicide label for complete use instructions.





Proven control of annual and perennial broadleaf weeds

- Controls dandelion, wild buckwheat and all types of volunteer canola, including Roundup Ready® and Group 2 herbicide tolerant varieties
- Contains both Group 2 and Group 4 herbicides to help manage weed resistance
- Crops: Barley, oats, wheat (durum, spring, winter)
- Chemical Groups: Groups 2 & 4
- Active Ingredient(s): Tribenuron methyl + thifensulfuron methyl + MCPA
- Registered and Supported Tank-mix Options:

Assert®, Axial® / Epic®, Axial® Xtreme, Brazen™ II, Cirray™ (wild oats only), Clodinafop, Erebus Xtreme, Everest® 3.0 AG / Sierra® 3.0AG, IPCO Avant, Lontrel™ XC, Pina, Puma® Advance (wild oats only), Simplicity™ / Simplicity™ GoDri, Traxos®, Trondus™, Varro®. Please refer to FMC Tank-Mix Policy on Page 79.

- Timing: 3-leaf stage to just prior to flag-leaf stage
- Crop Rotation:

Replant Interval	Rotational Crop	
Following Year	No re-cropping restrictions	

? Application Information:

Rates and Packaging: One (1) case treats 40 acres. One case is a co-pack of 486 g + 7.6 L.

Surfactant: Not required when used alone. When tank-mixing with grass herbicides, use the surfactant provided with that product (follow label instructions if surfactant is not provided).

Water Volume: 5-10 US gal/ac (50-100 L/ha)

Rainfastness: Two (2) hours

Mixing Instructions: Please refer to the FMC Herbicide Mixing Instructions on Page 76.





Broadleaf control Round-leaved mallow*1 (2-6 leaf) Ball mustard Canada thistle* (≤15 cm, before budding) Russian thistle Chickweed (1-6 leaf) Scentless chamomile* Cleavers*1 (1-3 whorls) Shepherd's purse Common groundsel Sow-thistle*1 (≤15 cm, before budding) Corn spurry Stinkweed Stork's-bill*1 (2-6 leaf) Cow cockle Dandelion² Tartary buckwheat Flixweed Toadflax* (≤15 cm in height) Green smartweed Volunteer canola Volunteer Group 2 herbicide tolerant canola Hemp-nettle Kochia³ Volunteer Roundup Ready® canola Lady's-thumb Volunteer sunflower Lamb's-quarters Wild buckwheat (up to 5-leaf) Narrow-leaved hawk's-beard Wild mustard Redroot pigweed *Suppression. ¹ Use Barricade® II herbicide, Predicade® herbicide or Travallas® herbicide for control. ² Spring or fall rosettes, less than 15 cm in diameter. ³ Most effective control with early application. Use Barricade® II herbicide or Predicade® herbicide for enhanced results and control of Group 2-resistant kochia. Notes: _

Refer to the Refine® M herbicide label for complete use instructions.





Count on Refine® SG herbicide for broad spectrum broadleaf weed control

- Controls broadleaf weeds, including hemp-nettle, chickweed, narrow-leaved hawk's-beard and flixweed
- · One of the most broad spectrum broadleaf herbicides on the market
- Wide window of application and excellent crop safety
- Ocrops: Wheat (spring, durum, winter), barley, oats

Seedling or established grasses for forages or seed production:

Meadow bromegrass, smooth bromegrass, creeping red fescue, tall fescue (seedling only), Kentucky bluegrass (established stand only), orchard grass, crested wheatgrass, intermediate wheatgrass, northern wheatgrass, pubescent wheatgrass, slender wheatgrass, streambank wheatgrass, tall wheatgrass, western wheatgrass

- Chemical Group: Group 2
- Active Ingredient(s): Tribenuron methyl + thifensulfuron methyl
- Registered & Supported Tank-mix Options:

2,4-D, Attain®, Axial® / Epic®, Axial® Xtreme, Banvel® II, Brazen™ II, Cirray™, Clodinafop, Erebus® Xtreme, Everest® 3.0 AG / Sierra® 3.0, IPCO Avant, Lontrel™ 360 XC herbicide, MCPA, Pina, Puma® Advance, Simplicity™ / Simplicity™ GoDri, Traxos®, Trondus™, Varro®. Please refer to the FMC Tank-Mix Policy on Page 79.

- U Timing: 2-leaf to the full flag-leaf stage
- Crop Rotation:

Replant Interval (Months)	Rotational Crop	
2	Alfalfa, canola, flax, lentil	
Following Year	No re-cropping restrictions	

? Application Information:

Rates and Packaging: 12 g/ac. One (1) jug treats 40 acres. One case is 8 x 486 g.

Surfactant: Add a registered non-ionic surfactant (NIS) at 2 L per 1000 L of spray solution (0.2% v/v). When tank-mixing with grass herbicides use the surfactant provided with that product. Do not use an additional surfactant unless otherwise indicated on the label.

Water Volume: 5-10 US gal/ac (50-100 L/ha)

Rainfastness: One (1) hour

Can be applied by ground or air

Mixing Instructions: Please refer to the FMC Herbicide Mixing Instructions on Page 76.





Broadleaf control

Ball mustard

Canada thistle*

(≤15 cm, before budding)

Chickweed (1-6 leaf)

Cleavers1 (1-3 whorls)*

Common groundsel

Corn spurry

Cow cockle

Flixweed

Green smartweed

Hemp-nettle

Kochia²

Lady's-thumb

Lamb's-quarters

Narrow-leaved hawk's-beard

Redroot pigweed

Round-leaved mallow1 (2-6 leaf)*

Russian thistle

Scentless chamomile*

Shepherd's purse

Sow-thistle¹ (≤15 cm, before budding)*

Stinkweed

Stork's-bill1 (2-6 leaf)*

Tartary buckwheat

Toadflax* (≤15 cm in height)

Volunteer canola³

(excluding Group 2 herbicide tolerant canola)

Volunteer sunflower (excluding ExpressSun®

herbicide tolerant sunflowers)

Wild buckwheat (up to the 5-leaf stage)

Wild mustard

- ¹ Use Barricade® II herbicide, Predicade® herbicide or Travallas® herbicide for control.
- ² Most effective control with early application. Use Barricade® II herbicide or Predicade® herbicide for enhanced results and control of Group 2-resistant kochia.
- ⁹ For control of Group 2 herbicide tolerant canola, tank-mix with MCPA or use Refine® M herbicide.

Votes:		

Refer to the Refine® SG herbicide label for complete use instructions.

^{*}Suppression.



Lightweight package, heavyweight liquid weed control

- Commanding performance on key weeds like Canada thistle¹, cleavers, narrow-leaved hawk's-beard, wild buckwheat, dandelion, scentless chamomile, hemp-nettle and kochia
- · Simple to use and easy to handle
- High performance on large weeds (i.e. up to 9 whorl cleavers)
- Excellent crop safety over a wide application window
- Multiple modes of action built in (2 different groups, 3 active ingredients)
- Crops: Spring wheat, durum wheat, winter wheat, barley
- Chemical Groups: Groups 2 & 4
- Active Ingredient(s): Metsulfuron-methyl + thifensulfuron-methyl + fluroxypyr
- Timing: 2-leaf to flag-leaf
- Crop Rotation:

Replant Interval (Months)	Rotational Crop		
10 months after application:	Canola, flax, dry beans, faba beans, field corn, lentils, oats, peas, soybeans, spring barley, wheat (spring, durum, winter)		

Registered & Supported Tank-mix Options:

Acapela®, Axial® / Épic®, Brazen™ II, Everest® 3.0 AG / Sierra® 3.0AG, Cirray™, Clodinafop, IPCO Avant, MCPA Ester, Pina, Puma® Advance, Simplicity™ / Simplicity™ GoDri, Traxos®, Trondus™, Varro®. Please refer to the FMC Tank-mix Policy on Page 79.

Application Information:

Rates and Packaging: One 8 L jug treats 40 acres (202 mL/ac). One case is 2 x 8 L.

Rainfastness: Two (2) hours

Water Volume: 5 US gal/ac (50 L/ha)

Mixing Instructions: Please refer to the FMC Herbicide Mixing Instructions on Page 76.

Control of key weeds like dandelion:



¹Suppression





Wild buckwheat comparison:

Untreated





30 days after application Three Hills, AB



30 days after application Three Hills, AB

Weeds Controlled

Annual smartweed (green smartweed, lady's thumb)

Annual sow thistle2

Canada thistle¹ (top growth control)

Chickweed (1-6 leaf)

Cleavers (1-9 whorl)

Corn spurry

Cow cockle

Dandelion (spring or fall rosettes up to 25 cm in diameter)

Flixweed

Hemp-nettle (up to 8 leaf)

Kochia (including Group 2-resistant)

Lamb's-quarters

Narrow-leaved hawk's-beard

Night-flowering catchfly (up to 10 cm)

Redroot pigweed

Round-leaved mallow²

Russian thistle

Scentless chamomile (up to 10 cm)

Shepherd's purse (up to 20 cm)

Stinkweed

Stork's-bill

Volunteer canola³

Volunteer flax

White cockle (less than 10 cm)

Wild buckwheat (1-8 leaf)

Wild mustard

¹ Suppression

² When tank-mixed with MCPA Ester

³ Including Group 2 herbicide-tolerant varieties when tank-mixed with MCPA Ester

Notes:			
	-	 	

Refer to the Travallas $^{\tiny{\circledR}}$ herbicide label for complete use instructions.



Broadleaf weed control for sugar beets

Crop: Sugar beets

Chemical Group: Group 2

Active Ingredient(s): Triflusulfuron-methyl

Registered and Supported Tank-mixes:

UpBeet® herbicide may be applied alone with a NIS. If tank-mixing, may be mixed with Betamix® B EC herbicide. Do not add a surfactant when tank-mixing. Please refer to FMC Tank-Mix Policy on Page 79.

© Crop Rotation:

Replant Interval (Months)	Rotational Crop	
1	Sugar beets	
Following year	Spring wheat, durum, winter wheat, barley, sugar beets	

② Application Information:

Rates and Packaging: Broadcast at 14 g/ac to 28 g/ac. Do not exceed 40 g/ac per growing season.

Surfactant: If applied alone, add a registered non-ionic surfactant (Agral® 90, Ag Surf®, Citowett® Plus or Sure-Mix™ at 0.25% v/v or 2.5 L per 1000 L of spray solution).

Water Volume: 10 US gal/ac (100 L/ha)

Rainfastness: Six (6) hours

Mixing Instructions: Please refer to the FMC Herbicide Mixing Instructions on Page 76.

	Weeds Controlled
Velvetleaf ¹	
When tank-mixed with	Betamix [®] B EC herbicide, UpBeet [®] herbicide will control the following additional weeds:
Green foxtail ²	Lamb's-quarters
Kochia (rosette stage)	Redroot pigweed
¹ Two (2) applications necessary. ² Suppression.	
Notes:	

Refer to the UpBeet® herbicide label for complete use instructions.










Insecticide









Insecticide

Carbine®......55

Coragen® MaX	58	
Cygon® 480-AG	64	
Pounce® 384EC		
	TANK TO SEE STATE OF THE SECOND	
-	The second second	THE TOTAL STREET
	The second second	
		And the second second
-		- TOTAL BALL
ALC: NO		
	A STATE OF THE STA	
	THE RESERVE	
The second second		
The state of the s		
	Appropriate the later of	



Targeted aphid and lygus bug control in pulses and alfalfa

- Fast acting, selective aphid control. Reduces numbers of lygus and tarnished plant bugs.
- Residual with translaminar activity
- Ideal partner in integrated pest management (IPM) minimal impact on many important beneficial insects and pollinators¹, with a favourable environmental and toxicological profile.
- · Short 7 day PHI for flexibility
- Crops: Lentil, field pea, chickpea, dry bean, faba bean, lupin, alfalfa (seed and forage), clover
- Chemical Group: Group 29
- Active Ingredient(s): Flonicamid
- Application Information:

Carbine® insecticide applications can be made any time before the pre-harvest interval in the registered crop. Apply once the pest threshold has been met. Controls both immature and adult insect stages with unique anti-feeding action. Minimum 7 days between applications with a maximum of 242 g/acre per year.

Packaging: 4 x 1.587 KG jugs/case

Surfactant: Not required

Water volume (Ground): Minimum 10 US gal/ac (100 L/ha). Thorough spray coverage of plant foliage is essential for optimum control. Do not apply by air.

Temperature: Can be applied in a wide range of temperatures. High temperatures do not reduce efficacy. If temperatures are high at time of application, consider increasing water volume to ensure adequate coverage.

Rainfast: When dry on leaf surface. Avoid application when heavy rain is forecast.

Mixing Instructions: Ensure the spray system is clean and free of residues from previous applications. Fill the spray tank half full with clean water. Ensure the agitation system is operating and sufficient to provide uniform spray mixing during application and until the spray tank has been emptied. Complete filling the spray tank to the desired level. Avoid overnight storage of Carbine® insecticide spray mixtures. Do not use liquid fertilizer as a carrier for Carbine® insecticide. Please refer to the FMC Herbicide Mixing Instructions on Page 76.

Re-Entry Period: 12 hours





¹When applied at label rates. In line with Integrated Pest Management and Good Agricultural Practices, insecticide applications should be made when pollinators are not foraging to avoid unnecessary exposure.



Crop	Pest	Rate	PHI (days)	Application Information
Pulses (not including soybean): Lentil, field pea, chickpea, dry edible beans, faba bean, lupins	Aphids	49-65 g/ac (25 ac/jug)	7	Apply before aphid populations reach economic thresholds or as populations begin to increase but before damaging populations become established. Scout fields and reapply if necessary. Use higher rates for greater pest populations and/or dense foliage. Do not apply more than 65 g/ac per application (up to 3 applications per season).
	Lygus & tarnished plant bug	81 g/ac (20 ac/jug)		Apply when lygus bugs first appear in the field and before populations reach high levels. Carbine® Insecticide will stop lygus bug feeding rapidly but it may take several days to see a reduction in lygus bug numbers. Reapply when new insects aredetected.
Non Grass Animal Feeds Alfalfa (seed*,	Aphids	49-65 g/ac (25 ac/jug)		Apply before aphid populations reach economic thresholds or as populations begin to increase but before damaging
forage), clover, lespedeza, lupin, sainfoin, trefoil, vetch; crown vetch, milk vetch	Tar- nished plant bug	81 g/ac (20 ac/jug) max 3 applications OR 121 g/ac (13.2 ac/jug) max 2 applications		populations become established. Scout fields and reapply if necessary. Use higher rates for greater pest populations and/or dense foliage. Within the range, use higher rate for greater pest populations and/or dense foliage.

^{*} Do not use seed or treated forage for human or animal consumption from treated alfalfa that was grown for seed production specifically.

Carbine® insecticide quickly stops aphids from feeding

Untreated



Treated with 100 μg/mL flonicamid (active ingredient in Carbine® insecticide)



Two (2) days after application, pea aphids were 50% smaller than the untreated pea aphids.



Three (3) days after application all treated pea aphids were dead.

Source: Sadeghi, A. et al. (2009) Evaluation of the susceptibility of the pea aphid, Acyrthosiphon pisum, to a selection of novel biorational insecticides using an artificial diet. Journal of Insect Science. Vol. 9 (Article 65)



How Carbine® insecticide works

- · Active by contact and ingestion
- Provides up to 14 days extended control¹
- · Both immature and adult staged are controlled
- · Higher temperatures do not reduce efficacy
- Translaminar activity controls the aphid whether they fed on the top or bottom of the leaf
- Minimal impact on many important beneficial insects and pollinators²

What to expect with Carbine® insecticide

- Rapid and irreversible feeding cessation within 30 minutes³
 - Stylet mouthpart is impaired, and pest is unable to penetrate tissue to feed.
 - Evidence of activity: leg flicks, swivels, uncoordinated movements
- · Mortality due to dehydration / starvation. May take up to:
 - 2-4 days for aphids
 - 7-10 days for lygus bug (including tarnished plant bug)
 - Note: target insects not causing damage during this time
- · What to look for:
 - No recolonization
 - No new nymphs

Carbine® insecticide provides selective and extended control¹ of aphids in peas with minimal impact on many important beneficials²



Untreated



Carbine® insecticide (10 DAA)

Source: Internal FMC field trial, MB, 2022

¹ Dependent on application rate and environmental conditions.

²When applied at label rates. In line with Integrated Pest Management and Good Agricultural Practices, insecticide applications should be made when pollinators are not foraging to avoid unnecessary exposure.

³ Morita et al. 2007. Pest Man. Sci.





Highly concentrated for easier handling and increased sustainability

- Powered by the Rynaxypyr[®] active, Coragen[®] MaX insecticide is an innovative insecticide providing broad spectrum, extended control
- Active ingredient from a novel group of chemistry with no cross-resistance to other chemistries
- · Controls hatching insects all the way through to adult stages of development
- · Fast acting! Insect feeding stops in as little as 7 minutes
- Extended Control! Delivers reliable, long-lasting protection against key insect pests.
- Coragen® MaX insecticide has minimal impact on many important beneficial insects and pollinators¹, and its unique environmental and toxicological profile make it a sound choice for growers and applicators.

Crops:

Brassica vegetables	Fodder and hay	Okra
Canola	Fruiting vegetables	Peas
Cereals (wheat, barley, rye,	Grass forage	Potatoes
oats, triticale)	Leafy vegetables	Soybeans
Chickpeas	Legume vegetables	Sunflowers
Cucurbit vegetables	Lentils	Tame mustard
Corn (field, sweet, seed, pop)	Mint	Tuberous and corm
Flax	Non-grass animal feeds	vegetables

How Coragen® MaX works: Coragen® MaX insecticide is unique in the way that it controls target insect pests. After application and consumption of treated plant material, target insects will undergo rapid and irreversible cessation of feeding, lethargy, regurgitation and muscle paralysis. They may remain alive for up to a few days after application (depending on rate applied, target insect and stage), but will not be causing further feeding damage leading up to their death.

- Chemical Group: Group 28
- Active Ingredient(s): Chlorantriliprole

Resistance Management - DO NOT make a foliar application of Coragen® MaX insecticide for a minimum of 60 days following an in-furrow or soil application or planting of seed or seed pieces treated with any Group 28 insecticide.

Application Information:

Packaging: 4 x 2 L jugs/case

Rainfast: 1 hour

Water Volume (Ground): 10 US gal/ac (100 L/ha)

Aerial Application: 5 US gal/ac (50 L/ha) for cereals, corn, legume vegetables (dry edible beans, soybeans, lupine, faba bean, chickpeas, lentils, peas, sugar beets), oilseeds (canola, mustard, flax, sunflower, safflower, etc.) and potatoes

Re-entry Period: 12 hours


Mixing Instructions: Please refer to the FMC Herbicide Mixing Instructions on Page 76.

¹ In line with Integrated Pest Management and good agricultural practices, insecticide applications should be made when pollinators are not foraging to avoid unnecessary exposure.





What to Expect After Application







Provides Extended Control:	7 to 21 days (depending on pest, rate, crop stage and when weather and temperature are optimal).
Staging:	Controls hatching insects all the way through to adult stages.
Tank-Mixing:	Very stable in the tank and very tank-mixable.
Temperature:	Can be applied in a wide range of temperatures (between 4°C and 40°C).

INCREASING LENGTH OF RESIDUAL



PRAIRIE PEST MONITORING BLOG - PACKARD GRASSHOPPER (EGG, NYMPH, ADULT) AAFC

Rate	Situation
(120 ac / 2L jug) 17 mL/ac	 ✓ Lower grasshopper populations only ✓ Grasshopper nymphs to 2nd instar stage ✓ Expected residual of approximately 7 days
(80 ac / 2L jug) 25 mL/ac	 ✓ Plant close to final size (i.e. flowering or mid-to later season) ✓ 3rd to 4th instar stage ✓ Flushing, continued pressure entering field ✓ Move to higher rate range, even in early crop stage, if pest pressure is excessively high
(60 ac / 2L jug) 33.5 mL/ac	 → Higher insect populations → Fewer bites required to achieve lethal dose → At early pod set (prior to dry down) → 4th instar to adult stage → Longer expected residual (7-14days)





Pests Controlled and Application Timing					
Crop	Pest	Rate	PHI	Application Information	
OILSEEDS GROUP (Crop Group 20) Canola, rape seed,	Diamondback moth	17 mL/ac	1 day	Begin applications when treatment thresholds have been reached. Thorough coverage is important to obtain optimum control. For cutworm control, apply to smaller plants or when lower portions of plant can receive adequate coverage. Do not make more than 3 applications per season. Do not apply more than once every 5 days. Do not exceed a total of 151 mL of Coragen® MaX Insecticide per ha per year.	
mustard seed, flax, linseed, sunflower seed, safflower, borage, calendula, castor oil plant, Chinese tallowtree, cottonseed, crambe, cuphea, echium, euphorbia, evening primrose, gold of pleasure, hare's ear mustard, jojoba, lesquerella, lunaria, meadowfoam, milkweed, niger seed, oil radish, poppy seed, rose hip, stokes aster, sweet rocket, tea oil plant	Cabbage looper Cutworms Imported cabbage worm Swede midge	33.5 mL/ac	obtain of For cuty smaller portions adequal Do not applicate Do not every 5 Do not 151 mL		
	Bertha armyworm 17 mL/ac recommended when the bertha armyworms are less than 1 inch in length, and populations are low. 33.5 mL/ac recommended when the bertha armyworms are approximately 1 inch in length and populations are increasing. 50.5 mL/ac recommended when the bertha armyworms are greater than 1 inch in length and populations are high. Rates on the higher end of the range will result in longer length of extended control.	17 to 50.5 mL/ac			
	Grasshoppers	17 to 33.5 mL/ac			
	Reduces damage caused by banded sunflower moth. Sunflower head moth	33.5 to 50.5 mL/ac			
CEREAL GRAINS Crop Groups 15 and 16	Grasshoppers	17 to 33.5 mL/ac	1 day	Begin applications when treatment thresholds have	
(except corn and wild rice) Barley, buckwheat, millet - pearl, millet - proso, oats, rye, sorghum, teosinte, triticale, wheat	Cutworms	33.5 mL/ac		been reached. Thorough	
	Armyworm Fall armyworm Beet armyworm Corn earworm European corn borer	33.5 to 50.5 mL/ac		coverage is important to obtain optimum control.	





Pests Controlled and Application Timing					
Crop	Pest	Rate	PHI	Application Information	
LEGUME VEGETABLES (Crop Group 6) Bean (lupinus) (includes grain lupin, sweet lupin, white lupin and white sweet lupin), bean (phaseolus) (includes field bean, kidney bean, lima bean, navy bean, pinto bean, runner bean, snap bean, tepary bean, wax bean), bean (vigna) (includes adzuki bean, asparagus bean, blackeyed pea, catjang, Chinese longbean, cowpea, crowder pea, moth bean, mung bean, rice bean, southern pea, urd bean, yardlong bean), broad bean (fava), chickpea (garbanzo), guar, jackbean, lablab bean, lentil, pea (Pisum) (includes dwarf pea, edible-podded pea, English pea, field pea, garden pea, green pea, snowpea, sugar snap pea), pigeon pea, sword bean, soybean	Grasshoppers	17 to 33.5 mL/ac	, duy	Begin applications when treatment thresholds have been reached. Thorough coverage is important to obtain optimum control. For cutworm control, apply to smaller plants or when lower portions of plant can receive adequate coverage.	
	Cabbage looper Cutworms	33.5 mL/ac			
	Armyworm Fall armyworm Beet armyworm Corn earworm European corn borer Western bean cutworm	33.5 to 50.5 mL/ac			
CORN Field corn, popcorn, seed corn, sweet corn	Black cutworm	33.5 mL/ac	1 day (sweet and seed corn) 14 days (field	Begin applications when treatment thresholds have been reached. Thorough coverage is important to obtain optimum control. For black cutworm control,	
	Armyworm Fall armyworm Beet armyworm Variegated cutworm Corn earworm/Tomato fruitworm European corn borer Western bean cutworm	33.5 to 50.5 mL/ac	corn and popcorn)	apply to smaller plants or when lower portions of plant can receive adequate coverage. For corn earworm, European corn borer and Western bean cutworm control, time the applications to coincide with peak egg hatch. Scout by monitoring egg laying and egg hatch to determine application	
	Grasshoppers	17 to 33.5 mL/ac		timing. Thorough coverage is essential for optimum control. Reapply if monitoring indicates it is necessary.	





Pests Controlled and Application Timing				
Crop	Pest	Rate	PHI	Application Information
POTATOES (Crop Group 1)	Colorado potato beetle	33.5 to 67.5 mL/ac	1 day	Begin applications when treatment thresholds have been reached. Thorough coverage is
	Grasshoppers	17 to 33.5 mL/ac		essential for optimum control. For Colorado potato beetle, application made at larval
	Diamondback moth Cabbage looper Black cutworm Imported cabbage worm Swede midge	33.5 mL/ac		stages provides optimal control. For all pests, use the high rate under heavy pest pressure. For control of European corn borer, time the application to coincide with peak egg hatch.
	European corn borer Variegated cutworm Tobacco hornworm Tomato hornworm Leaf miners; Liriomyza sativae, Liriomyza trifolii	33.5 to 50.5 mL/ac		Scout for European corn borer by monitoring egg laying and egg hatch to determine application timing. Registered for aerial application.
GRASS FORAGE, FODDER AND HAY	Grasshoppers	17 to 33.5 mL/ac	0 days	Begin applications when treatment thresholds have
(Crop Group 17) Any grass, Gramineae family (either green or cured) except sugarcane and those included in the cereal grains group, that will be fed to or grazed	Cutworms	33.5 mL/ac		been reached. Thorough coverage is important to obtain optimum control.
by livestock, all pasture and range grasses and grasses grown for hay or silage.	Armyworm Fall armyworm Beet armyworm Corn earworm	33.5 to 50.5 mL/ac		
NON-GRASS ANIMAL FEEDS (Crop Group 18)	Beet armyworm	33.5 to 50.5 mL/ac	0 days	Begin applications when treatment thresholds have been reached. Thorough coverage is important to
Alfalfa, bean (velvet), clover (trifolium, melilotus), kudzu, lespedeza, lupin, sainfoin, trefoil, vetch; vetch (crown),	Alfalfa weevil (Suppression)	50.5 to 67.5 mL/ac		obtain optimum control.
vetch (milk)	Cutworms	33.5 mL/ac		
	Grasshoppers	17 to 33.5 mL/ac		

Refer to the Coragen® MaX insecticide label for complete use instructions.





Registered Rates, Crops & Insects Controlled



		ZL Juy
Insect	Coragen® MaX insecticide Rates Acres / 2L Jug	Rates / Acre
Alfalfa weevils	30 - 40	50.5 – 67.5 mL/ac
Armyworm in cereals	40 - 60	33.5 – 50.5 mL/ac
Banded sunflower moths	40 - 60	33.5 – 50.5 mL/ac
Beet armyworms	40 - 60	33.5 – 50.5 mL/ac
Bertha armyworms	40 - 120	17 – 50.5 mL/ac
Cabbage loopers	60	33.5 mL/ac
Colorado potato beetles	30 - 60	33.5 – 67.5 mL/ac
Corn earworms	40 - 60	33.5 – 50.5 mL/ac
Cutworms	60	33.5 mL/ac
Diamondback moths	120	17 mL/ac
European corn borers	40 - 60	33.5 – 50.5 mL/ac
Fall armyworms	40 - 60	33.5 – 50.5 mL/ac
Grasshoppers	60 - 120	17 – 33.5 mL/ac
Imported cabbage worms	60	33.5 mL/ac
Sunflower head moths	40 - 60	33.5 – 50.5 mL/ac
Swede midge	60	33.5 mL/ac

Crops	Pre-Harvest Interval	Insects
Alfalfa	0 days	Grasshoppers, alfalfa weevil (suppression)
Oilseeds: Canola, flax, mustard, sunflower, safflower	1 day	Bertha armyworm, diamondback moth, cutworms, grasshoppers, swede midge, imported cabbage worm, sunflower head moth
Pulses: Chickpeas, lentils, peas, beans, soybeans	1 day	Armyworm, fall armyworm, beet armyworm, cutworms, grasshoppers, cabbage looper, corn earworm, European corn borer, Western bean cutworm
Cereals	1 day	Grasshoppers, beet armyworm, fall armyworm, cutworms, armyworm, corn earworm, European corn borer
Corn (sweet and seed)	1 day	Armyworm, fall armyworm, variegated cutworm, beet armyworm,
Corn (field and popcorn)	14 days	corn earworm, Western bean cutworm, European corn borer, black cutworm, grasshoppers
Grass forage, hay	0 days	Grasshoppers, armyworm, beet armyworm, fall armyworm, corn earworm, cutworms
Potatoes	1 day	Colorado potato beetle, European corn borer, cutworms, grasshoppers



Reliable wheat midge, aphid, lygus and spider mite control

- · Broad spectrum insecticide for the control of insects on listed field crops
- · Provides contact and stomach activity in target insects
- Local systemic activity penetrates the leaf and gets to the underside to kill aphids, with a few days of extended control
- Active under a wide range of application temperatures, it works well during warm periods when aphids and mites thrive
- Crops: Wheat, barley, oats, soybeans, beans, potatoes, alfalfa, canola, asparagus, pastures, forage crops, strawberry, peas, clover, canary seed, flax
- Insecticide Group: Group 1B
- Active Ingredient(s): Dimethoate
- % Tank-mixes: None registered or supported
- Packaging: 2 x 10 L jugs per case
- Re-entry Period: 12 hours (unless otherwise indicated on label)

Rainfastness: 6 hours

Water Volume: Minimum 10 gal/ acre (Ground) or 5 gal/ acre (Aerial - crop specific, see

below for more information)

Mixing Instructions: Please check with the label for complete mixing instructions based on crop and application. Please refer to the FMC Herbicide Mixing Instructions on Page 76.







Two-spotted spider mite

Adult nymph soybean aphid

Lygus bug

	Insects Controlled and Application Information				
Crop	Pest	Rate	PHI (days)	Application Information	
Wheat	Orange blossom wheat midges Say's stink bug (For Say's stink bug must use a water volume of at least 10 gal/ac (100 L/Ha) for ground or 5 gal/ac (50 L/Ha) for air).	405 mL/ac (25 ac/ jug)	35 days	If adult midges are present (1 midge /4-5 wheat heads), sprays should be applied when 25% of the wheat head has fully emerged from the boot but before flowering has begun. At this stage, wheat first becomes susceptible to attack by the egg-laying females. Applications should be made in the late afternoon or evening when temperatures exceed 15°C and the wind speed is less than 10 km/h. High volume sprays will improve penetration of the crop. Proper timing of application is essential for control. Ground or aerial application.	
Wheat, oats, barley	Thrips	405 mL/ac (25 ac/ jug)	35 days	Ground or aerial application.	
	Aphids Russian wheat aphid ¹	172 mL/ac (58 ac/ jug)			

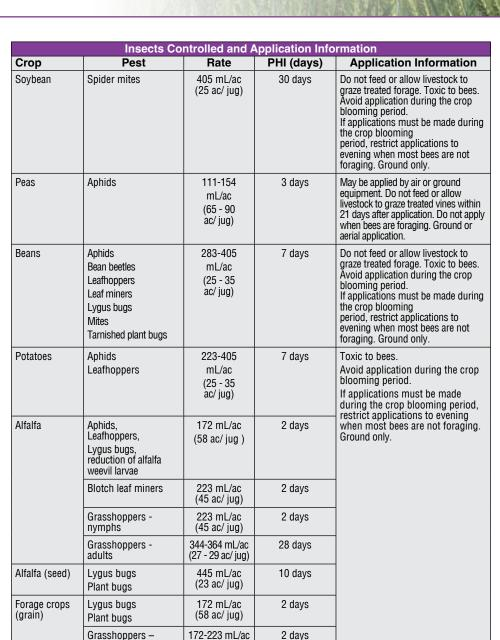


Low infestations

Grasshoppers-

Grasshoppers- adults

nymphs



2 days

28 days

(45 - 58 ac/ jug)

223 mL/ac

(45 ac/ jug)

344-405 mL/ac

(23 - 25 ac/jug)



Insects Controlled and Application Information				
Crop	Pest	Rate	PHI (days)	Application Information
Sweet clover, red clover, alsike clover	Sweet clover weevils	344-445 mL/ac (23 - 29 ac/ jug)	28 days	Ground or aerial application.
Pastures	Grasshoppers- nymphs	223 mL/ac (45 ac/ jug)	2 days	
	Grasshoppers- adults	344-405 mL/ac (23 - 25 ac/ jug)	28 days	
Canola	Aphids Leafhoppers Grasshoppers	344-364 mL/ac (27 - 29 ac/ jug)	21 days	Repeat application only when necessary. Toxic to bees. Do not apply during the crop blooming period or during the 5-day period
	Lygus bugs	182-364 mL/ac (27 - 55 ac/ jug)		before the crop blooms. Ground or aerial application.
Asparagus	Asparagus aphid	931 mL/ac (10 ac/ jug)	Apply post harvest only	For mature asparagus, sprays begin July 1, after crop has been harvested, and continue at 3 to 4 week intervals until defoliation in October. For immature asparagus, begin application mid-May. If applied on immature asparagus do not harvest for feed or food. Ground only.
Canary seed	Aphids	202 mL/ac (50 ac/ jug)	21 days	Apply when >50 aphids per seed head between heading and soft dough stage. Do not apply when bees are foraging. Ground or aerial application.
Flax	Potato aphids	177 mL/ac (57 ac/ jug)	21 days	One application per season; apply from late flowering to early green bole stage in sufficient water to provide good coverage. Do not apply when bees are foraging. Ground or aerial application.
Strawberries (bearing)	Tarnished plant bugs	1.1 L/ac (9 ac/ jug)	7 days	Apply first spray when first blooms appear and the second application 10 to 12 days after if needed. Ground only.
Strawberries (bearing and non-bearing)	Aphids Mites	911 mL/ac (10 ac/ jug)	7 days	Spray when insects first appear and repeat as necessary using sufficient water for good coverage. Ground only.

¹Suppression

This product is highly toxic to bees exposed to direct treatment on blooming crops or weeds.

Do not apply this product or allow it to drift to blooming crops or weeds if bees are foraging the treatment area.



High performing insecticide for control of striped and crucifer flea beetles as well as cutworms

- · Excellent control of both striped and crucifer flea beetles in canola
- Cutworm control in a wide variety of crops
- Synthetic pyrethroid
- · Stable in sunlight resulting in longer control versus other pyrethroids
- Crops: Canola, cereals (barley, wheat, oats), cole crops (cabbage, cauliflower, broccoli, brussels sprouts), corn, flax, lentils, peas, potato, sunflower, sweet corn
- Chemical Group: Group 3
- Active Ingredient(s): Permethrin
- Registered and Supported Tank-Mix Options:

For tank-mixing with other products, please perform a jar test for compatibility. FMC supports the use application of the following tank mixes: Ares® SN (up to 5 leaf stage canola), Coragen® insecticide, Coragen® MaX insecticide (up to 5 leaf stage canola), Liberty® 150 SN herbicide (up to 5 leaf stage canola), Liberty® 150 SN herbicide + Centurion® herbicide (up to 5 leaf stage canola), Glyphosate (up to 5 leaf stage canola). Please refer to FMC Tank-Mix Policy on Page 79.

- UTiming: Depends on the crop. Please refer to the application chart.
- Crop Rotation: No recropping restrictions
- Application Information: Please refer to the application chart.

Rates and Packaging: 2 x 10 L jugs/case and 12 x 1 L jugs/case

Surfactant: Specific to pest and crop

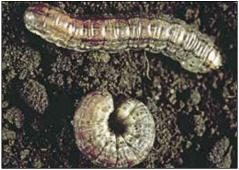
Water Volume: Ground - 10 US gal/ac (100 L/ha) Air - 3 US gal/ac (30 L/ha)

Rainfastness: Once dry on the leaf surface. Do not apply if rain is imminent in forecast.

Mixing Instructions: Please check with the label for complete mixing instructions based on crop and application. Please refer to the FMC Herbicide Mixing Instructions on Page 76.



Striped flea beetle (left) and crucifer flea beetle (right)



Cutworms



Pests Controlled and Application Timing				
Crop	Pest	Recommended Rate*	PHI	Application Information
Canola	Crucifer flea beetle Striped flea beetle	62 mL/ac (160 ac/10 L jug)	Apply only up to 5 leaf stage	Crop Staging: Up to 5 leaf Ground application: Apply in sufficient water for good coverage when insects are present. Appli- cation should be made when the beetles are actively feeding. For severe infestations, use 73 mL/ac.
				Aerial application: Apply in 1-4 gal/ac (11-35 L/Ha) spray water. Can only be applied by air once per season.
Canola,	Cutworms:	125 mL/ac	Apply only	Crop Staging: Up to 5 leaf
cereals, corn, flax, lentils, peas, potatoes, sugar beets, sunflowers	army, black, dark-sided, pale western, red-backed, white	(80 ac/10 L jug)	up to 5 leaf stage	Ground application should be made under warm, moist conditions in the evening or at night when cutworm activity is highest. Do not disturb soil surface for 5 days after treatment.
Cole Crops (cabbage, cauliflower, broccoli, brussels sprouts)	Cabbage looper, diamondback moth, imported cabbage worm, diamondback moth larvae, crucifer flea beetle	71 mL/ac (140 ac/10 L jug)	Broccoli – 7 days PHI Remaining crops – 3 days PHI	Ground application: Apply in 40-70 gal/ac (400-650 L/ Ha) spray water on a 7-10 day schedule when insects or insect damage first appears. Add Agral® 90 wetting agent at 300 mL per 1000 L of water to improve wetting and coverage. Do not apply by air.
Corn (sweet only)	European corn borer Corn earworm	143 mL/ac (70 ac/10 L jug)	sp w ol in st di	Ground application: Apply specified dosage in 35-50 gal of water/ac. Spray when first feeding is observed. For second brood borers in plantings, apply before tassels show. For control of corn earworm.
	Fall armyworm	71 mL/ac (140 ac/10L jug)		direct the spray to ensure coverage of ears and silks.
				Aerial application: Application by air is permitted. Apply specified rate in 1- 4 gal/ac (11-35 L/Ha) spray water. Do not apply more than twice per year by air.



	Pests Controlled and Application Timing			
Crop	Pest	Recommended Rate*	PHI	Application Information
Potato	Colorado potato beetle, potato flea beetle, potato	100 mL/ac (100 ac/10 L jug)	1 day PHI	Ground application: Apply in sufficient water for thorough coverage. Repeat as necessary.
	leafhopper, tarnished plant bug (lygus bug)			Aerial application: Application by air is permitted, provided there is no hazard of drift to other crops or to areas occupied by people or livestock. Apply specified rate in 1-4 gal/ac (11-35 L/Ha) spray water. Can be applied by air once per season.
	Cutworms, European corn borer	73 mL/ac (137 ac/10L jug)		Variegated cutworm Ground application: Apply when insects or damage appears - usually late July or during August, depending on location. Good control is dependent on spray penetration of dense foliage.
				European corn borer Ground application: Apply in sufficient water for good coverage. Apply when egg masses begin to hatch.
				Aerial application: Application by air is permitted. Apply specified rate in 1-4 gal/ac (11-35 L/Ha) spray water. Can be applied by air once per season.

^{*} For complete crop and insect listing, with application rate ranges, refer to label.






Source: St. Francois Xavier, MB Pounce® 384EC insecticide 160 ac/jug

Refer to the Pounce® 384EC insecticide label for complete use instructions.







Other

The Benefits of Solumax®.......75

	Herbicide Mixing Instructions76	
	Sprayer Cleanout Procedure77	
99 0	Assessing the Performance	
33 0	of FMC Herbicides78	
	Product Storage79	0
	FMC Tank-Mix Policy79	3
	A STATE OF THE STA	3
	とうない。これには、これに	
	文ション・サント	4
		7
では、これでは、これには、これには、これには、これには、これには、これには、これには、これに		1
A STATE OF THE STA		0
	の子では、	
さんとしていていている。	THE STATE OF THE S	1
		Ĭ
TIME STATE		L
	というというと	4
アノフィーシャーテ	A THE STATE OF THE	1
	としているよう	Since of







Other

The Benefits of Solumax®	75
Herbicide Mixing Instructions.	76
Sprayer Cleanout Procedure.	77
Assessing the Performance	
of FMC Herbicides	78
Product Storage	79
FMC Tank-Mix Policy	79
	0 4



The Benefits of Solumax[®] Soluble Granules


The convenience and benefits of a dry herbicide, that works like a liquid

Many sulfonylurea herbicides from FMC are formulated, using Solumax® soluble granules, which deliver active ingredients that completely dissolve in water, creating a clear solution. This unique technology gives you all the convenience and benefits of a dry herbicide that works just like a liquid.

Here are the three (3) key benefits:

 Solumax will help save you time, money and water with easier sprayer cleanout

Products powered by Solumax fully dissolve into solution so less active ingredient adheres to the sides of the tank, and particles won't clog nozzles or become trapped in filters or other pinch points. In tests, cleanout times were reduced by up to 70% when compared to a dry flowable herbicide.




Remember, not all dry herbicides are alike! If your dry herbicide isn't powered by Solumax, you may not be maximizing your weed control and may be putting your operation at risk.

2. Lower risk to sensitive crops.

Removing product residue from spray tanks is easier, which helps minimize the potential impact to subsequently sprayed crops, like peas or canola.

3. Consistent weed control.

Solumax increases the bioavailability of the active ingredient to the weed. The active is rapidly absorbed into the weed, which provides fast, effective and consistent weed control.



The clear liquid on the leaf surface is a herbicide powered by Solumax. It is completely dissolved into a clear solution. The DF herbicide is cloudy because its particles are merely in suspension.

Herbicide Mixing Instructions

- Start with a clean empty sprayer. Ensure sprayer is equipped with 50 mesh screens or filters when using FMC products.
- Fill sprayer tank 1/2 full with clean water in order to ensure enough water for added product to dilute properly.
- 3. With agitator running, add the FMC products according to their formulation as shown below in the WAMLEGS chart. Add the products slowly.
- If loading FMC granular products, agitate well to ensure granules are completely dissolved prior to moving to the next step. This can take longer in spring with cold water sources.
 - Do not aggressively agitate SE, SC or EC formulations. Moderate agitation is sufficient. If the spray mixture looks like its boiling, then there is too much agitation.
- If using a mix & fill tank, add the FMC product to as large a volume of water as possible in a chemical handler.
- 6. If combining multiple products, ensure application water volume is sufficient to dilute the mixture.
- 7. Proceed with adding additional products as per the **WAMLEGS** chart and water while maintaining agitation. Slowly add each tank mix partner, before proceeding to the next tank mix partner.
- 8. For repeat tank loads, start off with an empty tank or ensure spray solution is reduced to 10%, or less, of the original volume.
- (Recommended) For the last load of the day, add 10L of household ammonia (containing at least 3% ammonia) to the tank heel PRIOR to the addition of the FMC product, water and glyphosate. Follow steps 2 through 6.
- 10. (Recommended) When spraying an FMC extended weed control liquid formulated product multiple days in a row, it is important, at the end of each day to fill the sprayer with water overnight, to prevent any film from developing on the tank walls.

Wettable powders, dispersible granules, soluble granules (WG, DF, SG, WP, SP)

Agitate tank mix thoroughly

Micro-encapsulated suspensions (ME)

Liquid flowables and suspensions (SC, SL, SN, Li, SU, SE)

Emulsifiable concentrate formulations (EC)

• Fill spray tank nearly full with water

Glyphosate formulations

Surfactants

Complete filling the spray tank to the desired level

Special mixing instructions for soluble granule (SG) herbicides when using a CHEM HANDLER:

- 1. Ensure the chem handler is clean (rinsed with ammonia).
- 2. For best results, add the product to the top of the sprayer tank.
- 3. If you do use a chem handler, make sure that all of the product is completely dissolved and injected into the main tank with agitation, before adding other chemicals.
- 4. Low water volumes in some chem handlers can cause the water to become saturated with granular product, leaving undissolved granules. In that case, rinse the chem handler with clean water before adding any other chemicals.
- 5. Always dissolve the granular product with agitation in the main tank before adding a tank-mix partner.

Note: Follow the clean-out procedure recommended for sprayer tanks for the chem handler.

Sprayer Cleanout Procedure

- Rinse 1: Empty tank completely and flush entire spraying system with clean water. Ensure the boom is flushed well by removing boom end caps or opening boom end valves.
- Visually inspect all sprayer parts, including in-line filters, to ensure removal of all visible herbicide residues.
- 3. Rinse 2: Prepare a sprayer cleaning solution by adding 3 (three) litres of ammonia per 100 litres of clean water.

Prepare sufficient cleaning solution to allow the spray system to operate for a minimum of 15 minutes.

Household ammonia (containing at least 3% active), agricultural ammonia such as Finish or Flush are recommended. When tank mixing a Group 2 herbicide with a petroleum based formulation or adjuvant, add a detergent at 0.25L/100 L to the ammonia rinse. The detergent breaks down the petroleum coating to allow the ammonia access to the Group 2 product. CAUTION: Do not use ammonia with chlorine bleach. Using ammonia with chlorine bleach will release a gas with a musty chlorine odour, which may cause eye, nose, throat, and lung irritation. Do not clean equipment in an enclosed area.

- 4. Flush the cleaning solution through the entire sprayer system and then add more water to completely fill the tank. The use of top-mounted tank rinse nozzles allow for a reduction in use of rinse volume by utilizing 3 rinses totaling 10% of the tank volume. Sit with agitation for at least 15 minutes or allow to sit overnight.
- 5. Drain the tank.
- 6. Remove nozzles, screens and filters and clean separately in a bucket of water and cleaning agent.
- Rinse 3: Thoroughly rinse the tank with clean water for 5 minutes minimum, flushing water throughout the entire sprayer system.

Frequent sprayer cleaning throughout the spraying season with ALL pesticides make any single cleaning operation more efficient and effective.

Assessing the Performance of FMC Herbicides

Establishing a check strip and answering these key questions will help with the performance evaluation of a burnoff, pre-emergent extended weed control or post-emergent in-crop herbicide.

For Pre-Emergent Extended Control Herbicide Performance Assessment

- · How much rainfall was received after application and when did it occur?
- · What is the soil texture, soil organic matter and pH level?
- · What amount of soil disturbance occurred during seeding?
- · What was the product application rate?

For Burnoff Herbicide Assessment

- · What was the weed stage at time of application?
- · What was the temperature 1-2 days prior to application and day of application?
- · What was the weed condition at the time of application?
- · What is the soil texture, soil organic matter and pH level?

For Post-Emergent In-Crop Control Herbicide Assessment

- · What was the crop stage at time of application?
- What was the weed stage at time of application?
- · What was the temperature 1-2 days prior to application and day of application?
- · What was the crop/weed condition at the time of application?

There is Value in a Check Strip

Untreated check strips are required to determine and easily show the value of the application.

They can help with:

- · Conveying the value of an early pre-seed application
- · Showing the degree of control against a baseline
- · Developing a clearer discussion to evaluate what has or has not occurred

Guidelines for Establishing a Check Strip

Here are some key points to keep in mind when establishing a check strip:

- Is it an area representative of the field for weeds and crops?
- · Is there easy access for follow-up?
- · How should the check strip be established?
 - By shutting the boom off for 1 2 seconds
 - By placing a tarp on the ground prior to spraying
 - Mark the area with flags to find the check strip

Product Storage

Storage requirements			
Heated storage required	Aim® EC Ally® Authority® 480 Authority Strike™ Authority® Supreme Barricade® II Command® Charge	Command® 360 ME Coragen® MaX Cygon® 480-AG Focus® Pounce® 384 EC Predicade®	
Heated storage NOT required	Carbine® Express® FX Express® PRO Express® SG Intruvix™ II Muster®	Pinnacle® SG Refine® M Refine® SG Travallas® UpBeet®	

FMC Tank-Mix Policy

FMC products may be tank-mixed with registered pest control products, whose labels also allow tank-mixing, provided the entirety of both labels, including Directions for Use, Precautions, Restrictions, Environmental Precautions, and Spray Buffer Zones are followed for each product. In cases where these requirements differ between the tank-mix partner labels, the most restrictive label must be followed. Do not tank-mix products containing the same active ingredient unless specifically listed on this label.

In some cases, tank-mixing pest control products can result in reduced pesticide efficacy or increased host crop injury. The user should contact FMC of Canada Limited at 1-833-362-7722 for information before applying any tank-mix that is not specifically recommended on this label.







ag.FMC.com/ca | 1-833-362-7722

Always read and follow label instructions. Member of CropLife Canada.

FMC, the FMC logo, Aim, Ally, Authority, Authority Strike, Barricade, Command, Coragen, Cygon, Express, Focus, Intruvix, Muster, Perimeter, Pinnacle, Pounce, PrecisionPac, Predicade, Refine, Rynaxypyr, Solumax, Travallas, and UpBeet are trademarks of FMC Corporation or an affiliate.

Carbine is a trademark of Ishihara Sangyo Kaisha, Ltd.

Everest is a trademark of Arysta LifeScience. Assist, Banvel, Centurion, Citowett, Clearfield, Engenia, Heat, Merge, Liberty, Poast and Select are trademarks of BASF. Roundup Xtend, VaporGrip, Betamix, Cirray, Puma, Pardner, Roundup Ready, Varro and Xtendifikax are trademarks of Bayer Group. Assure is a trademark of AMVAC Canada ULC., Acapela, Attain, Enlist, ExpressSun, Sure-Mix, Lontrel, Go Dri, and Simplicity are trademarks of Corteva AgroSciences. Ag-Surf, Convex, Octagon and Brotex are trademarks of IPCO. Amigo and Shadow are trademarks of Loveland Production. Assert, Epic, Koril, Nu-Image, and Valtera are trademarks of Nufarm Agriculture, Inc. Agral, Avenge, Axial, Erebus, Regione, Sierra, Trondus and Traxos are trademarks of a Syngenta Group Company, Brazen and Bromotril are trademarks of ADAMA Agriculture Solutions Canada Ltd. Destination and Journey are trademarks of WinField United. Destinaire is a trademark of VillaCrop.